




Pitacs Cable is one of the UK's leading electrical cable and flex distributors with over 20 years' experience and a full range of products certified to British and International Standards.

Our cable is stocked throughout the UK at electrical wholesalers and leading DIY retailers and our UK stock holding of over 25,000 pallets at our distribution centre in Milton Keynes means we can meet demand on time and in full.



4 General Wiring

We offer a versatile range of general wiring, fixed wiring and Twin & Earth cable suitable for a variety of applications in domestic and commercial power distribution, including single core and multicore with Low Smoke Zero Halogen (LSZH) options.

Flexible Cables

Our flexible cable range includes braided flex, PVC insulated flex in a range of core configurations and colours with alternative LSZH options, heat resistant butyl flex, water resistant pond flex and arctic grade flex for outdoor applications.

17 Control Cables

Our range of control flexible cables for measuring and monitoring systems includes CY, SY and YY multicore cable in PVC and LSZH.

22 Armoured Cables

Our steel wire armoured cable (SWA), is a hard-wearing power cable designed for the supply of mains electricity, for use wherever there is risk of mechanical damage.

23 Solar Cables

We offer solar PV cable for interconnection use within photo-voltaic (PV / solar panel) systems. The cable is double insulated and resistant to UV.

Fire Resistant Cables

Our Firecross fire-rated cable is ideal for use where fire safety is of utmost importance such as fire alarms and emergency lighting. In addition to standard Firecross cable, we also offer an enhanced fire resistant cable tested to provide a guaranteed two-hour duration under fire and mechanical shock conditions.

26 Low Voltage Cables

We stock low voltage cables for a variety of applications including coaxial, alarm cable, telephone flex and bell wire.

30 Data Cables

We stock CAT5 to CAT6A cables in both PVC and LSZH variants for telecommunications and computer networking including high speed PoE applications.

32 Cable Clips

We also stock a wide range of high quality cable clips and cleats for managing and securing cables of all sizes and shapes to walls, ceilings and floors.

Contact Pitacs Cable Tel: 01908 010345

Email: elec-sales@pitacs.com



Quality

All cables and accessories comply fully with British, European and International standards including ISO9001:2008.





































Terms of Delivery 34

Terms & Conditions 35

Please note: All cable current figures are quoted at maximum (cable clipped direct / reference method C). The correct de-rating factor should be applied as per BS7671. All products should only be installed by a qualified electrician.

Technical specifications are subject to change without prior notice. The colours shown in the imagery, while a good representation, may not be an exact match of the finished product.

© Pitacs Limited 2023

Ownership and intellectual property rights of the designs in this publication belong to Pitacs Limited and are registered in the UK and major trademark and design registry offices worldwide.

All mentioned products are subject to misprints. For consequences of misprints no liability is accepted.

Published and updated May 2024.



General Wiring

6181B Double Insulated LSZH

6181Y Double Insulated

6181Y Double Insulated Flexi 19 Stranded

6193B Twin & Earth LSZH R: 7 Stranded

6193B Twin & Earth LSZH U: Solid

6241B Single Core & Earth LSZH

6241Y Single Core & Earth

6242B Twin & Earth LSZH

6242Y Twin & Earth

6243B 3 Core & Earth LSZH

6243Y 3 Core & Earth

6491B Single Core LSZH

6491X Single Core

TAIL16X Meter Tail Pack

TAIL25X Meter Tail Pack

FLEXITAIL25X Meter Tail Pack

6181B Double Insulated LSZH

Low Smoke Zero Halogen cable for use in installations where smoke and acid gas emission would pose a major hazard in the event of a fire. Designed for use in light industrial and domestic wiring. These cables are intended for fixed installation in dry or damp premises and can be installed in conduit, in cable trunking and in cable ducting. They can be clipped direct, on cable tray, embedded or in free air, but are not intended to be laid underground.



Product Code	Core Size mm	Type of Copper Conductor	Diameter mm	Current Capacity A	Max. Conductor Resistance at 20°C (Ohm/km)	Outer Sheath Colour	Inner Core Colour	Lengths or Cut-to-Length m	Usage
6181B16.0	16	Stranded	7.7	109	1.15		••	50, 100	Consumer units
6181B25.0	25	Stranded	9.5	143	0.727			50, 100	Consumer units

Voltage: 450/750 V Min/Max Operating Temperature: -15°C/90°C Short Circuit Temperature: 250°C Minimum Bending Radius: 8xD

6181Y Double Insulated

Doubled insulation cable for fixed installation in dry or damp areas for domestic and light industrial wiring: class 2 stranded copper conductor to BS 6004:2012.



Product Code	Core Size mm	Type of Copper Conductor	Diameter mm	Current Capacity A	Max. Conductor Resistance at 20°C (Ohm/km)	Outer Sheath Colour	Inner Core Colour	Lengths or Cut-to-Length m	Usage
6181Y16.0	16	Stranded	8.5	87	1.15			50, 100	Consumer units
6181Y25.0	25	Stranded	10.2	114	0.727			25, 50, 100	Consumer units

Voltage: 300/500 V Min/Max Operating Temperature: -15°C/70°C Short Circuit Temperature: 160°C Minimum Bending Radius: 8xD

6181Y Double Insulated Flexi 19 Stranded

PVC single core cable, double insulated with a voltage rating of 300/500V. It is a general surface wire cable for fixed installation, domestic and light industrial use where extra flexibility is required.



Product Code	Core Size mm	Type of Copper Conductor	Diameter mm	Current Capacity A	Max. Conductor Resistance at 20°C (Ohm/km)	Outer Sheath Colour	Inner Core Colour	Lengths or Cut-to-Length m	Usage
6181Y16.0	16	Stranded	8.8	87	1.15	000	••	50, 100	Consumer units
6181Y25.0	25	Stranded	10.2	114	0.727			50, 100	Consumer units

Voltage: 300/500 V Min/Max Operating Temperature: -15°C/70°C Short Circuit Temperature: 160°C Minimum Bending Radius: 8xD

6193B Twin & Earth LSZH R: 7 Stranded

Ireland Only: Low Smoke Zero Halogen domestic wiring cable for the surface wiring of sockets and lighting where fire, smoke emission and toxic fumes create a potential threat to life and equipment.



Product Code	Core Size mm	Type of Copper Conductor	Max. Diameter mm	Current Capacity A	Max. Conductor Resistance at 20°C (Ohm/km)	Outer Sheath Colour	Inner Core Colour	Lengths or Cut-to-Length m	Usage
6193B6.0	6	Stranded	7.8 x 15.0	52	3.08	0		5, 10, 50, 100	Lighting circuits
6193B10.0	10	Stranded	9.5 x 18.9	71	1.83	0		10, 50, 100	Heavy duty lighting circuits
6193B16.0	16	Stranded	10.8 x 20.9	96	1.15	0		10, 50, 100	Ring mains and socket outlets

Voltage: 300/500 V Min/Max Operating Temperature: -15°C/90°C Short Circuit Temperature: 250°C Minimum Bending Radius: 8xD

6193B Twin & Earth LSZH U: Solid

Ireland Only: Low Smoke Zero Halogen domestic wiring cable for the surface wiring of sockets and lighting where fire, smoke emission and toxic fumes create a potential threat to life and equipment.



Product Code	Core Size mm	Type of Copper Conductor	Max. Diameter mm	Current Capacity A	Max. Conductor Resistance at 20°C (Ohm/km)	Outer Sheath Colour	Inner Core Colour	Lengths or Cut-to-Length m	Usage
6193B1.0	1	Solid	4.8 x 8.7	17	18.1	0		50, 100	Lighting circuits
6193B1.5	1.5	Solid	5.3 x 9.7	22	12.1	\circ		5, 10, 50, 100	Heavy duty lighting circuits
6193B2.5	2.5	Solid	6.2 x 11.7	30	7.41	0		5, 10, 50, 100	Ring mains and socket outlets

Voltage: 300/500 V Min/Max Operating Temperature: -15°C/90°C Short Circuit Temperature: 250°C Minimum Bending Radius: 8xD

6241B Single Core & Earth LSZH

Low Smoke Zero Halogen cable to reduce emissions in the event of a fire. Domestic wiring cable. Can be installed in fixed installations in dry or damp premises clipped to surface, on trays or in free air where mechanical damage would not be an issue. Suitable for laying in conduit or trunking where mechanical protection is required.



Product Code	Core Size mm	Type of Copper Conductor	Max. Diameter mm	Current Capacity A	Max. Conductor Resistance at 20°C (Ohm/km)	Outer Sheath Colour	Inner Core Colour	Lengths or Cut-to-Length m	Usage
6241B1.5	1.5	Solid	5.3 x 6.6	24	12.1 / 18.1	0	••	100	General purpose wiring when an earth continuity conductor is required

Voltage: 300/500 V Min/Max Operating Temperature: -15°C/90°C Short Circuit Temperature: 250°C Minimum Bending Radius: 8xD

6241Y Single Core & Earth

Domestic wiring cable. Can be installed in fixed installations in dry or damp premises clipped to surface, on trays or in free air where mechanical damage would not be an issue. Suitable for laying in conduit or trunking where mechanical protection is required.



Product Code	Core Size mm	Type of Copper Conductor	Max. Diameter mm	Current Capacity A	Max. Conductor Resistance at 20°C (Ohm/km)	Outer Sheath Colour	Inner Core Colour	Lengths or Cut-to-Length m	Usage
6241Y1.0	1	Solid	4.8 x 6.0	16	18.1 / 18.1		••	50, 100	General purpose wiring when an earth
6241Y1.5	1.5	Solid	5.3 x 6.6	20	12.1 / 18.1			50, 100	continuity conductor is required

Voltage: 300/500 V Min/Max Operating Temperature: -15°C/70°C Short Circuit Temperature: 160°C Minimum Bending Radius: 8xD

6242B Twin & Earth LSZH

Low Smoke Zero Halogen domestic wiring cable for the surface wiring of sockets and lighting where fire, smoke emission and toxic fumes create a potential threat to life and equipment. Can be installed in fixed installations in dry or damp premises clipped to surface, on trays or in free air where mechanical damage would not be an issue. Suitable for laying in conduit or trunking where mechanical protection is required.



Certifications: BASEC Approved

Standard: BS 7211:2012

Product Code	Core Size mm	Type of Copper Conductor	Max. Diameter mm	Current Capacity A	Max. Conductor Resistance at 20°C (Ohm/km)	Outer Sheath Colour	Inner Core Colour	Lengths or Cut-to-Length m	Usage
6242B1.0	1	Solid	5.0 x 9.2	19	18.1 / 18.1	0	••	100	Lighting circuits
6242B1.5	1.5	Solid	5.3 x 9.7	24	12.1 / 18.1	\circ	•	50, 100	Heavy duty lighting circuits
6242B2.5	2.5	Solid	6.0 x 11.2	33	7.41 / 12.1	\circ	••	100	Ring mains and socket outlets
6242B4.0	4	Stranded	6.7 x 12.6	45	4.61 / 12.1	\circ	••	100	Higher load ring mains and socket outlets
6242B6.0	6	Stranded	7.5 x 14.6	58	3.08 / 7.41	0	••	50, 100	Light duty cookers and showers
6242B10.0	10	Stranded	8.8 x 17.5	80	1.83 / 4.61	\circ		50, 100	Higher load cookers and showers
6242B16.0	16	Stranded	10.1 x 20.5	107	1.15 / 3.08	0	••	50, 100	Light commercial and consumer units

Voltage: 300/500 V Min/Max Operating Temperature: -15°C/90°C Short Circuit Temperature: 250°C Minimum Bending Radius: 8xD

6242Y Twin & Earth

Domestic wiring cable. Can be installed in fixed installations in dry or damp premises clipped to surface, on trays or in free air where mechanical damage would not be an issue. Suitable for laying in conduit or trunking where mechanical protection is required.



Product Code	Core Size mm	Type of Copper Conductor	Max. Diameter mm	Current Capacity A	Max. Conductor Resistance at 20°C (Ohm/km)	Outer Sheath Colour	Inner Core Colour	Lengths or Cut-to-Length m	Usage
6242Y1.0	1	Solid	4.8 x 8.7	16	18.1 / 18.1		•• /••	10, 25, 50, 100	Lighting circuits
6242Y1.5	1.5	Solid	5.3 x 9.7	20	12.1 / 18.1		••/••	5, 10, 25, 50, 100	Heavy duty lighting circuits
6242Y2.5	2.5	Solid	6.2 x 11.7	27	7.41 / 12.1		••	5, 10, 25, 50, 100	Ring mains and socket outlets
6242Y4.0	4	Stranded	6.9 x 13.1	37	4.61 / 12.1			25, 50, 100	Higher load ring mains and socket outlets
6242Y6.0	6	Stranded	7.8 x 15.0	47	3.08 / 7.41		••	5, 10, 25, 50, 100	Light duty cookers and showers
6242Y10.0	10	Stranded	9.5 x 18.9	64	1.83 / 4.61			5, 10, 25, 50, 100	Higher load cookers and showers
6242Y16.0	16	Stranded	10.8 x 20.9	85	1.15 / 3.08		••	25, 50, 100	Light commercial and consumer units

Voltage: 300/500 V Min/Max Operating Temperature: -15°C/70°C Short Circuit Temperature: 160°C Minimum Bending Radius: 8xD

6243B 3 Core & Earth LSZH

Low Smoke Zero Halogen domestic wiring cable for the surface wiring of sockets and lighting where fire, smoke emission and toxic fumes create a potential threat to life and equipment. Can be installed in fixed installations in dry or damp premises clipped to surface, on trays or in free air where mechanical damage would not be an issue. Suitable for laying in conduit or trunking where mechanical protection is required.



Product Code	Core Size mm	Type of Copper Conductor	Max. Diameter mm	Current Capacity A	Max. Conductor Resistance at 20°C (Ohm/km)	Outer Sheath Colour	Inner Core Colour	Lengths or Cut-to-Length m	Usage
6243B1.0	1	Solid	5.0 x 12.1	19	18.1 / 18.1	0		50, 100	2-way lighting circuits
6243B1.5	1.5	Solid	5.3 x 12.9	24	12.1 / 18.1	\circ		50, 100	Higher load 2-way lighting circuits
6243B2.5	2.5	Solid	6.0 x 14.6	33	7.41 / 12.1	0		100	Higher load 2-way circuits

Voltage: 300/500 V Min/Max Operating Temperature: -15°C/90°C Short Circuit Temperature: 250°C Minimum Bending Radius: 8xD

6243Y 3 Core & Earth

Domestic wiring cable. Can be installed in fixed installations in dry or damp premises clipped to surface, on trays or in free air where mechanical damage would not be an issue. Suitable for laying in conduit or trunking where mechanical protection is required.



Product Code	Core Size mm	Type of Copper Conductor	Max. Diameter mm	Current Capacity A	Max. Conductor Resistance at 20°C (Ohm/km)	Outer Sheath Colour	Inner Core Colour	Lengths or Cut-to-Length m	Usage
6243Y1.0	1	Solid	4.8 x 11.4	16	18.1 / 18.1			10, 50, 100	2-way lighting circuits
6243Y1.5	1.5	Solid	5.3 x 12.9	20	12.1 / 18.1			5, 10, 50, 100	Higher load 2-way lighting circuits

Voltage: 300/500 V Min/Max Operating Temperature: -15°C/70°C Short Circuit Temperature: 160°C Minimum Bending Radius: 8xD

6491B Single Core LSZH

Low Smoke Zero Halogen cable suitable for use in conduit and for fixed, protected installation. In particular for installation where fire, smoke emission and toxic fumes create a potential threat.



Certifications: BASEC Approved

Standard: BS EN 50525-3-41

Product Code	Core Size mm	Type of Copper Conductor	Diameter mm	Current Capacity A	Max. Conductor Resistance at 20°C (Ohm/km)	Outer Sheath Colour	Lengths or Cut-to-Length m	Usage
6491B1.5	1.5	Stranded	2.95	25	12.1		5, 100	
6491B2.5	2.5	Stranded	3.60	34	7.41		5, 100	
6491B4.0	4	Stranded	4.15	46	4.61		5, 10, 100	Use in conduit or fixed, protected installation, particularly
6491B6.0	6	Stranded	4.70	59	3.08		10, 100	where fire, smoke emission and toxic fumes create a potential threat.
6491B10.0	10	Stranded	5.85	81	1.83		5, 10, 25, 100	potential tilleat.
6491B16.0	16	Stranded	6.70	109	1.15		25, 50, 100	

Voltage: 450/750 V Min/Max Operating Temperature: -15°C/90°C Short Circuit Temperature: 250°C Minimum Bending Radius: 6xD

6491X Single Core

6491X Cable H07V-R Stranded to BS6004 is suitable for power and lighting circuits and building wiring. The cable is intended for use in semi-flush exposed conduits and embedded conduits as well as in closed installation ducts, and is ideal for the internal wiring of appliances and apparatus.



Product Code	Core Size mm	Type of Copper Conductor	Diameter mm	Current Capacity A	Max. Conductor Resistance at 20°C (Ohm/km)	Outer Sheath Colour	Lengths or Cut-to-Length m	Minimum Bending Radius	Usage
6491X1.5	1.5	Stranded	3.0	20	12.1		10, 25, 50, 100	4xD	
6491X2.5	2.5	Stranded	3.6	27	7.41		10, 25, 50, 100	4xD	
6491X4.0	4	Stranded	4.2	37	4.61		10, 25, 50, 100	4xD	
6491X6.0	6	Stranded	4.7	47	3.08	•••	10, 25, 50, 100	4xD	Canaval alastrias annications
6491X10.0	10	Stranded	5.9	65	1.83		5, 10, 25, 50, 100	4xD	General electrical applications
6491X16.0	16	Stranded	6.7	87	1.15		10, 25, 50, 100	4xD	
6491X25.0	25	Stranded	8.3	114	0.727		50, 100	5xD	
6491X35.0	35	Stranded	9.3	141	0.524		50, 100	5xD	

Voltage: 450/750 V Min/Max Operating Temperature: -15°C/70°C Short Circuit Temperature: 160°C Minimum Bending Radius: 4/5xD


TAIL16X Meter Tail Pack

Meter tail pack for connecting consumer units to the electricity meter.

Pack includes:

2 x 6181Y (16mm²) Double Insulated with grey outer sheaths

1 x 6491X (16mm²) Single Core earth with green/yellow outer sheath



Meter Tail Pack includes:	Core Size mm	Type of Copper Conductor	Diameter mm	Current Capacity A	Max. Conductor Resistance at 20°C (Ohm/km)	Outer Sheath Colours	Inner Core Colours	Lengths or Cut-to-Length m	Usage
6181Y16.0	16	Stranded	8.5	87	1.15			3	
6491X16.0	16	Stranded	6.7	87	1.15		n/a	3	Consumer units
6181Y16.0	16	Stranded	8.5	87	1.15			3	

6181Y: Voltage: 300/500 V Min/Max Operating Temperature: -15°C/70°C Short Circuit Temperature: 160°C Minimum Bending Radius: 8xD 6491X: Voltage: 450/750 V Min/Max Operating Temperature: -15°C/70°C Short Circuit Temperature: 160°C Minimum Bending Radius: 4xD


TAIL25X Meter Tail Pack

Meter tail pack for connecting consumer units to the electricity meter.

Pack includes:

2 x 6181Y (25mm²) Double Insulated with grey outer sheaths

1 x 6491X (16mm²) Single Core earth with green/yellow outer sheath



Meter Tail Pack includes:	Core Size mm	Type of Copper Conductor	Diameter mm	Current Capacity A	Max. Conductor Resistance at 20°C (Ohm/km)	Outer Sheath Colours	Inner Core Colours	Lengths or Cut-to-Length m	Usage
6181Y25.0	25	Stranded	10.2	114	0.727			1, 2, 3	
6491X25.0	25	Stranded	8.3	114	0.727		n/a	1, 2, 3	Consumer units
6181Y25.0	25	Stranded	10.2	114	0.727			1, 2, 3	

6181Y: Voltage: 300/500 V Min/Max Operating Temperature: -15°C/70°C Short Circuit Temperature: 160°C Minimum Bending Radius: 8xD 6491X: Voltage: 450/750 V Min/Max Operating Temperature: -15°C/70°C Short Circuit Temperature: 160°C Minimum Bending Radius: 5xD


FLEXITAIL25X Meter Tail Pack

Flexi meter tail pack for connecting consumer units to the electricity meter.

Pack includes:

2 x 6181Y (25mm²) Double Insulated Flexi 19 Stranded with blue and brown outer sheaths

1 x 6491X (25mm²) Single Core earth with green/yellow outer sheath



Certifications: BASEC Approved **LK C €** ISO 9001 **Standards:** 6181Y: BS 6004:2012 6491X: BS EN 50525-2-31

Meter Tail Pack includes:	Core Size mm	Type of Copper Conductor	Diameter mm	Current Capacity A	Max. Conductor Resistance at 20°C (Ohm/km)	Outer Sheath Colours	Inner Core Colours	Lengths or Cut-to-Length m	Usage
6181Y25.0	25	Flexi 19 Stranded	10.2	114	0.727			1, 3	
6491X25.0	25	Stranded	8.3	114	0.727		n/a	1, 3	Consumer units
6181Y25.0	25	Flexi 19 Stranded	10.2	114	0.727			1, 3	

6181Y: Voltage: 300/500 V Min/Max Operating Temperature: -15°C/70°C Short Circuit Temperature: 160°C Minimum Bending Radius: 8xD 6491X: Voltage: 450/750 V Min/Max Operating Temperature: -15°C/70°C Short Circuit Temperature: 160°C Minimum Bending Radius: 5xD


FLEXITAIL25X Meter Tail Pack

Flexi meter tail pack for connecting consumer units to the electricity meter.

Pack includes:

 ${\bf 2} \; {\bf x} \; {\bf 6181Y} \; (25 \text{mm}^2)$ Double Insulated Flexi 19 Stranded with grey outer sheaths

1 x 6491X (25mm²) Single Core earth with green/yellow outer sheath



Certifications: BASEC Approved **LK C€** ISO 9001 **Standards:** 6181Y: BS 6004:2012 6491X: BS EN 50525-2-31

Meter Tail Pack includes:	Core Size mm	Type of Copper Conductor	Diameter mm	Current Capacity A	Max. Conductor Resistance at 20°C (Ohm/km)	Outer Sheath Colours	Inner Core Colours	Lengths or Cut-to-Length m	Usage
6181Y25.0	25	Flexi 19 Stranded	10.2	114	0.727	•		1, 2, 3	
6491X25.0	25	Stranded	8.3	114	0.727		n/a	1, 2, 3	Consumer units
6181Y25.0	25	Flexi 19 Stranded	10.2	114	0.727			1, 2, 3	

6181Y: Voltage: 300/500 V Min/Max Operating Temperature: -15°C/70°C Short Circuit Temperature: 160°C Minimum Bending Radius: 8xD 6491X: Voltage: 450/750 V Min/Max Operating Temperature: -15°C/70°C Short Circuit Temperature: 160°C Minimum Bending Radius: 5xD

Flexible Cables

2043Y 3 Core Braided Flex 3182Y 2 Core Round Flexible

2182Y 2 Core Round Flexible 3183B 3 Core Round Flexible LSZH

2183Y 3 Core Round Flexible 3183P 3 Core Round Flexible Pond

2184Y 4 Core Round Flexible 3183TQ 3 Core Heat Resistant Butyl Flexible

2185Y 5 Core Round Flexible 3183TRS 3 Core Rubber Flexible

2192Y 2 Core Flat Flexible 3183Y 3 Core Round Flexible

3092Y 2 Core Heat Resistant Flexible 3183YA 3 Core Arctic Grade Flexible

3093Y 3 Core Heat Resistant Flexible 3184B 4 Core Round Flexible LSZH


3094Y 4 Core Heat Resistant Flexible 3184Y 4 Core Round Flexible

3095Y 5 Core Heat Resistant Flexible 3185B 5 Core Round Flexible LSZH

3182B 2 Core Round Flexible LSZH 3185Y 5 Core Round Flexible

2043Y 3 Core Braided Flex

Ideal for appliances where there may be heat, such as irons.



Certifications: UK CE ISO 9001 Standards: BS EN 50525-2-22 H03RT-H

Product Code	Core Size mm	Type of Copper Conductor	Diameter mm	Current Capacity A	Max. Conductor Resistance at 20°C (Ohm/km)	Outer Sheath Colour	Inner Core Colour	Lengths or Cut-to-Length m	Usage
2043Y1.0	1	Stranded	7.05	10	19.5	0		2.5	Small domestic appliances including irons and kettles

Voltage: 300/500 V Min/Max Operating Temperature: -35°C/90°C Short Circuit Temperature: 160°C Minimum Bending Radius: 8xD

2182Y 2 Core Round Flexible

Light duty cable for use in domestic premises, kitchens and offices. For use with light portable appliances such as radios, table lamps and office machines. Fine stranded copper core.




Product Code	Core Size mm	Type of Copper Conductor	Diameter mm	Current Capacity A	Max. Conductor Resistance at 20°C (Ohm/km)	Outer Sheath Colour	Inner Core Colour	Lengths or Cut-to-Length m	Usage
2182Y0.5	0.5	Fine-Stranded	5	3	39			5, 50, 100	Class 2 devices
2182Y0.75	0.75	Fine-Stranded	5.5	6	26	lacktriangle		5, 10, 50, 100	Class 2 devices

Voltage: 300/300 V Min/Max Operating Temperature: -15°C/70°C Short Circuit Temperature: 160°C Minimum Bending Radius: 5xD

2183Y 3 Core Round Flexible

Light duty cable for use in domestic premises, kitchens and offices. For use with light portable appliances such as radios, table lamps and office machines. Fine stranded copper core.



Product Code	Core Size mm	Type of Copper Conductor	Diameter mm	Current Capacity A	Max. Conductor Resistance at 20°C (Ohm/km)	Outer Sheath Colour	Inner Core Colour	Lengths or Cut-to-Length m	Usage
2183Y0.5	0.5	Fine-Stranded	5.3	3	39	\bigcirc		5, 10, 50, 100	Light duty appliances
2183Y0.75	0.75	Fine-Stranded	5.8	6	26	\bigcirc		5, 10, 25, 50, 100	Light duty appliances

Voltage: 300/300 V Min/Max Operating Temperature: -15°C/70°C Short Circuit Temperature: 160°C Minimum Bending Radius: 5xD

2184Y 4 Core Round Flexible

Light duty cable for use in domestic premises, kitchens and offices. For use with light portable appliances such as radios, table lamps and office machines.




Product Code	Core Size mm	Type of Copper Conductor	Diameter mm	Current Capacity A	Max. Conductor Resistance at 20°C (Ohm/km)	Outer Sheath Colour	Inner Core Colour	Lengths or Cut-to-Length m	Usage
2184Y0.75	0.75	Fine-Stranded	6.4	6	26	0		50, 100	Light duty appliances

Voltage: 300/300 V Min/Max Operating Temperature: -15°C/70°C Short Circuit Temperature: 160°C Minimum Bending Radius: 5xD

2185Y 5 Core Round Flexible

Light duty cable for use in domestic premises, kitchens and offices. For use with light portable appliances such as radios, table lamps and office machines.



Certifications: BASEC Approved HAR C & UK ISO 9001 Standards: BS 6500 BS EN 50525-2-11

Product Code	Core Size mm	Type of Copper Conductor	Diameter mm	Current Capacity A	Max. Conductor Resistance at 20°C (Ohm/km)	Outer Sheath Colour	Inner Core Colour	Lengths or Cut-to-Length m	Usage
2185Y0.75	0.75	Fine-Stranded	7	6	26	0		50, 100	Light duty appliances

Voltage: 300/300 V Min/Max Operating Temperature: -15°C/70°C Short Circuit Temperature: 160°C Minimum Bending Radius: 5xD

2192Y 2 Core Flat Flexible

Light duty cable for use in domestic premises, kitchens and offices. For use with light portable appliances such as radios, table lamps and office machines. Fine stranded copper core.



Product Code	Core Size mm	Type of Copper Conductor	Max. Diameter mm	Current Capacity A	Max. Conductor Resistance at 20°C (Ohm/km)	Outer Sheath Colour	Inner Core Colour	Lengths or Cut-to-Length m	Usage
2192Y0.5	0.5	Fine-Stranded	3.1 x 5.0	3	39			5, 10, 25, 50, 100	Class 2 devices
2192Y0.75	0.75	Fine-Stranded	3.35 x 5.5	6	26			5, 10, 25, 50, 100	Class 2 devices

Voltage: 300/300 V Min/Max Operating Temperature: -15°C/70°C Short Circuit Temperature: 160°C Minimum Bending Radius: 5xD

3092Y 2 Core Heat Resistant Flexible

Supply leads for use as 318-Y but particularly for use in high temperature zones, for internal wiring or supply cords to electrical apparatus. Not suitable for outdoor use.




Product Code	Core Size mm	Type of Copper Conductor	Diameter mm	Current Capacity A	Max. Conductor Resistance at 20°C (Ohm/km)	Outer Sheath Colour	Inner Core Colour	Lengths or Cut-to-Length m	Usage
3092Y0.75	0.75	Fine-Stranded	6.3	6	26	0		50, 100	Pendant lamps - high heat

Voltage: 300/500 V Min/Max Operating Temperature: -15°C/90°C Short Circuit Temperature: 150°C Minimum Bending Radius: 5xD

3093Y 3 Core Heat Resistant Flexible

Supply leads for use as 318-Y but particularly for use in high temperature zones, for internal wiring or supply cords to electrical apparatus. Not suitable for outdoor use. Fine stranded copper core.



Product Code	Core Size mm	Type of Copper Conductor	Diameter mm	Current Capacity A	Max. Conductor Resistance at 20°C (Ohm/km)	Outer Sheath Colour	Inner Core Colour	Lengths or Cut-to-Length m	Usage
3093Y0.75	0.75	Fine-Stranded	6.7	6	26	0		10, 25, 50, 100	Light duty applications
3093Y1.0	1	Fine-Stranded	7	10	19.5	\circ		5, 25, 50, 100	Light duty applications
3093Y1.5	1.5	Fine-Stranded	8.3	16	13.3	0		10, 25, 50, 100	Storage heaters and heating elements
3093Y2.5	2.5	Fine-Stranded	10	25	7.98	\circ		5, 10, 25, 50, 100	Electric hobs and storage heaters

Voltage: 300/500 V Min/Max Operating Temperature: -15°C/90°C Short Circuit Temperature: 150°C Minimum Bending Radius: 5xD

3094Y 4 Core Heat Resistant Flexible

Supply leads for use as 318-Y but particularly for use in high temperature zones, for internal wiring or supply cords to electrical apparatus. Not suitable for outdoor use. Fine stranded copper core.




Certifications: BASEC Approved HAR & CE Standard: BS EN 50525-2-11

Product Code	Core Size mm	Type of Copper Conductor	Diameter mm	Current Capacity A	Max. Conductor Resistance at 20°C (Ohm/km)	Outer Sheath Colour	Inner Core Colour	Lengths or Cut-to-Length m	Usage
3094Y0.75	0.75	Fine-Stranded	7.3	6	26	0		10, 50, 100	Storage heaters and immersion heaters
3094Y1.0	1	Fine-Stranded	7.9	10	19.5	\circ		50, 100	Storage heaters and immersion heaters
3094Y1.5	1.5	Fine-Stranded	9.3	16	13.3	0		50, 100	Storage heaters and heating elements
3094Y2.5	2.5	Fine-Stranded	10.9	25	7.98	0		50, 100	Electric hobs and storage heaters

Voltage: 300/500 V Maximum Operating Temperature: -15°C/90°C Short Circuit Temperature: 150°C Minimum Bending Radius: 5xD

3095Y 5 Core Heat Resistant Flexible

Supply leads for use as 318-Y but particularly for use in high temperature zones, for internal wiring or supply cords to electrical apparatus. Not suitable for outdoor use. Fine stranded copper core.



Product Code	Core Size mm	Type of Copper Conductor	Diameter mm	Current Capacity A	Max. Conductor Resistance at 20°C (Ohm/km)	Outer Sheath Colour	Inner Core Colour	Lengths or Cut-to-Length m	Usage
3095Y0.75	0.75	Fine-Stranded	8.1	6	26	0		25, 50, 100	Central heating controls

Voltage: 300/500 V Min/Max Operating Temperature: -15°C/90°C Short Circuit Temperature: 150°C Minimum Bending Radius: 5xD

3182B 2 Core Round Flexible LSZH

Low Smoke Zero Halogen cable for use with double insulated lighting and equipment that does not require earthing (Class 2). In particular for installation where fire, smoke emission and toxic fumes create a potential threat. Fine stranded copper core.



Product Code	Core Size mm	Type of Copper Conductor	Diameter mm	Current Capacity A	Max. Conductor Resistance at 20°C (Ohm/km)	Outer Sheath Colour	Inner Core Colour	Lengths or Cut-to-Length m	Usage
3182B0.75	0.75	Fine-Stranded	6.3	6	26	0		5, 50, 100	Small appliances (Class 2 devices)
3182B1.0	1	Fine-Stranded	6.6	10	19.5	\circ		100	Small appliances (Class 2 devices)
3182B1.5	1.5	Fine-Stranded	7.6	16	13.3	0		100	Medium appliances (Class 2 devices)

Voltage: 300/500 V Min/Max Operating Temperature: -15°C/70°C Short Circuit Temperature: 160°C Minimum Bending Radius: 5xD

3182Y 2 Core Round Flexible

For use in household appliances such as washing machines, spin dryers and refrigerators. Generally unsuitable for outdoor use or industrial applications. Fine stranded copper core.




Product Code	Core Size mm	Type of Copper Conductor	Diameter mm	Current Capacity A	Max. Conductor Resistance at 20°C (Ohm/km)	Outer Sheath Colour	Inner Core Colour	Lengths or Cut-to-Length m	Usage
3182Y0.75	0.75	Fine-Stranded	6.3	6	26			5, 10, 50, 100	Small appliances (Class 2 devices)
3182Y1.0	1	Fine-Stranded	6.6	10	19.5			5, 10, 20, 25, 50, 100	Small appliances (Class 2 devices)
3182Y1.5	1.5	Fine-Stranded	8.0	16	13.3			5, 10, 25, 50, 100	Medium appliances (Class 2 devices)
3182Y2.5	2.5	Fine-Stranded	9.2	25	7.98			5, 10, 25, 50, 100	Medium appliances (Class 2 devices)

Voltage: 300/500 V Min/Max Operating Temperature: -15°C/70°C Short Circuit Temperature: 160°C Minimum Bending Radius: 5xD

3183B 3 Core Round Flexible LSZH

Low Smoke Zero Halogen cable for use in household appliances such as washing machines, spin dryers and refrigerators. In particular for installation where fire, smoke emission and toxic fumes create a potential threat. Generally unsuitable for outdoor use or industrial applications. Fine stranded copper core.



Product Code	Core Size mm	Type of Copper Conductor	Diameter mm	Current Capacity A	Max. Conductor Resistance at 20°C (Ohm/km)	Outer Sheath Colour	Inner Core Colour	Lengths or Cut-to-Length m	Usage
3183B0.75	0.75	Fine-Stranded	6.7	6	26	0		100	Small domestic appliances
3183B1.0	1	Fine-Stranded	7	10	19.5	\bigcirc		100	Small domestic appliances
3183B1.5	1.5	Fine-Stranded	8.3	16	13.3	\circ		100	Medium domestic appliances
3183B2.5	2.5	Fine-Stranded	10	25	7.98	\circ		100	Medium domestic appliances

Voltage: 300/500 V Min/Max Operating Temperature: -15°C/70°C Short Circuit Temperature: 160°C Minimum Bending Radius: 5xD

3183P 3 Core Round Flexible Pond

Weather-resistant cable for outdoor use with garden ponds.




Product Code	Core Size mm	Type of Copper Conductor	Diameter mm	Current Capacity A	Max. Conductor Resistance at 20°C (Ohm/km)	Outer Sheath Colour	Inner Core Colour	Lengths or Cut-to-Length m	Usage
3183P0.75	0.75	Stranded	6.8	6	26	•		5, 10, 25, 50	
3183P1.5	1.5	Stranded	9.75	16	13.3			5, 10, 25, 50	Garden ponds
3183P2.5	2.5	Stranded	12	25	7.98			5, 10, 25, 50	

Voltage: 300/500 V Min/Max Operating Temperature: -35°C/60°C Short Circuit Temperature: 160°C Minimum Bending Radius: 8xD

3183TQ 3 Core Heat Resistant Butyl Flexible

Flexible cords suitable for use in domestic premises, kitchens and offices. Also suitable for use in hot situations such as immersion heaters. Tinned copper conductors provide extra resistance to oil and grease.



Product Code	Core Size mm	Type of Copper Conductor	Diameter mm	Current Capacity A	Max. Conductor Resistance at 20°C (Ohm/km)	Outer Sheath Colour	Inner Core Colour	Lengths or Cut-to-Length m	Usage
3183TQ0.75	0.75	Stranded	6.85	6	26	0		50, 100	Light duty appliances requiring heat and oil resistance
3183TQ1.0	1.0	Stranded	7.15	10	19.5	\bigcirc		50, 100	Light duty appliances requiring heat and oil resistance
3183TQ1.5	1.5	Stranded	8.75	16	13.3	\bigcirc		1, 5, 15, 50, 100	Medium duty appliances requiring heat and oil resistance
3183TQ2.5	2.5	Stranded	10.35	25	7.98	\circ		1, 5, 15, 50, 100	Medium duty appliances requiring heat and oil resistance

Voltage: 300/500 V Min/Max Operating Temperature: -35°C/90°C Short Circuit Temperature: 160°C Minimum Bending Radius: 8xD

3183TRS 3 Core Rubber Flexible

Tough rubber and flexible cord cable suitable for installing in damp environments where there is minimal risk of damage from machines. They are most commonly used in kitchen appliances such as washing machines or ovens.




Product Code	Core Size mm	Type of Copper Conductor	Diameter mm	Current Capacity A	Max. Conductor Resistance at 20°C (Ohm/km)	Outer Sheath Colour	Inner Core Colour	Lengths or Cut-to-Length m	Usage
3183TRS0.75	0.75	Stranded	6.85	6	26			50, 100	Small domestic appliances
3183TRS1.0	1.0	Stranded	7.15	10	19.5			50, 100	Small domestic appliances
3183TRS1.5	1.5	Stranded	8.75	16	13.3			50, 100	Medium domestic appliances
3183TRS2.5	2.5	Stranded	10.35	25	7.98	•		50, 100	Medium domestic appliances

Voltage: 300/500 V Min/Max Operating Temperature: -35°C/90°C Short Circuit Temperature: 160°C Minimum Bending Radius: 8xD

3183Y 3 Core Round Flexible

For use in household appliances such as washing machines, spin dryers and refrigerators. Generally unsuitable for outdoor use or industrial applications. Fine stranded copper core.



Product Code	Core Size mm	Type of Copper Conductor	Diameter mm	Current Capacity A	Max. Conductor Resistance at 20°C (Ohm/km)	Outer Sheath Colour	Inner Core Colour	Lengths or Cut-to-Length m	Usage
3183Y0.75	0.75	Fine-Stranded	6.7	6	26			5, 10, 16.5, 25, 50, 100	Small domestic appliances
3183Y1.0	1	Fine-Stranded	7	10	19.5			5, 10, 50, 100	Small domestic appliances
3183Y1.5	1.5	Fine-Stranded	8.3	16	13.3			2, 5, 10, 50, 100	Medium domestic appliances
3183Y2.5	2.5	Fine-Stranded	10.5	25	7.98			5, 10, 50, 100	Medium domestic appliances
3183Y4.0	4	Fine-Stranded	11.4	32	4.95			50, 100	Medium/large domestic appliances

Voltage: 300/500 V Min/Max Operating Temperature: -15°C/70°C Short Circuit Temperature: 160°C Minimum Bending Radius: 5xD

3183YA 3 Core Arctic Grade Flexible

Designed to withstand severe external temperatures remaining flexible at temperatures as low as -40°C, manufactured to BS 7919:2001, making them particularly suitable for outdoor applications and for use where flexibility is required at sub-zero temperatures. At normal temperatures the cable is very limp and flexible, offering some of the characteristics usually found in elastomeric cables. Fine stranded copper core and cold resistant polyvinylchloride outer sheath.



Product Code	Core Size mm	Type of Copper Conductor	Diameter mm	Current Capacity A	Max. Conductor Resistance at 20°C (Ohm/km)	Outer Sheath Colour	Inner Core Colour	Lengths or Cut-to-Length m	Usage
3183YA1.5	1.5	Fine-Stranded	8.3	16	13.3	•		10, 25, 50, 100	Transformers and site lighting
3183YA2.5	2.5	Fine-Stranded	10	25	7.98			10, 25, 50, 100	Caravans and boats

Voltage: 300/500 V Min/Max Operating Temperature: -40°C/60°C Short Circuit Temperature: 160°C Minimum Bending Radius: 8xD

3184B 4 Core Round Flexible LSZH

Low Smoke Zero Halogen cable for use in household appliances such as washing machines, spin dryers and refrigerators. In particular for installation where fire, smoke emission and toxic fumes create a potential threat. Generally unsuitable for outdoor use or industrial applications. Fine stranded copper core. For some applications, the grey core is replaced by a blue core.



Product Code	Core Size mm	Type of Copper Conductor	Diameter mm	Current Capacity A	Max. Conductor Resistance at 20°C (Ohm/km)	Outer Sheath Colour	Inner Core Colour	Lengths or Cut-to-Length m	Usage
3184B0.75	0.75	Fine-Stranded	7.3	6	26	0		100	
3184B1.0	1	Fine-Stranded	7.9	10	19.5	\circ		100	Household appliances
3184B1.5	1.5	Fine-Stranded	9.3	16	13.3	\circ		100	

Voltage: 300/500 V Min/Max Operating Temperature: -15°C/70°C Short Circuit Temperature: 160°C Minimum Bending Radius: 5xD

3184Y 4 Core Round Flexible

For use in household appliances such as washing machines, spin dryers and refrigerators. Generally unsuitable for outdoor use or industrial applications. Fine stranded copper core. For some applications, the grey core is replaced by a blue core.




Product Code	Core Size mm	Type of Copper Conductor	Diameter mm	Current Capacity A	Max. Conductor Resistance at 20°C (Ohm/km)	Outer Sheath Colour	Inner Core Colour	Lengths or Cut-to-Length m	Usage
3184Y0.75	0.75	Fine-Stranded	7.3	6	26	$\bigcirc \bullet$		50, 100	Heating controls
3184Y1.0	1	Fine-Stranded	7.9	10	19.5	$\bigcirc \bullet$		5, 25, 50, 100	Heating controls
3184Y1.5	1.5	Fine-Stranded	9.3	16	13.3	$\bigcirc \bullet$		5, 10, 50, 100	Ordinary duty portable appliances
3184Y2.5	2.5	Fine-Stranded	10.9	25	7.98	$\bigcirc \bullet$		5, 10, 50, 100	Ordinary duty portable appliances

Voltage: 300/500 V Min/Max Operating Temperature: -15°C/70°C Short Circuit Temperature: 160°C Minimum Bending Radius: 5xD

3185B 5 Core Round Flexible LSZH

Low Smoke Zero Halogen cable for use in household appliances such as washing machines, spin dryers and refrigerators. In particular for installation where fire, smoke emission and toxic fumes create a potential threat. Generally unsuitable for outdoor use or industrial applications. Fine stranded copper core.




Product Code	Core Size mm	Type of Copper Conductor	Diameter mm	Current Capacity A	Max. Conductor Resistance at 20°C (Ohm/km)	Outer Sheath Colour	Inner Core Colour	Lengths or Cut-to-Length m	Usage
3185B0.75	0.75	Fine-Stranded	8.1	6	26	$\bigcirc \bullet$		100	
3185B1.0	1	Fine-Stranded	8.6	10	19.5	$\bigcirc \bullet$		100	Household appliances
3185B1.5	1.5	Fine-Stranded	10.3	16	13.3	$\bigcirc \bullet$		100	

 $\label{localization} \mbox{Voltage: 300/500 V} \mbox{ Min/Max Operating Temperature: -15°C/70°C} \mbox{ Short Circuit Temperature: 160°C} \mbox{ Minimum Bending Radius: 5xD} \\ \mbox{ Short Circuit Temperature: -15°C/70°C} \mbox{ Short Circuit Temperature: -160°C} \\ \mbox{ Minimum Bending Radius: 5xD} \\ \mbox{ Short Circuit Temperature: -160°C} \\ \mbox{ Minimum Bending Radius: -160°C} \\ \mbox{ Minimum$

3185Y 5 Core Round Flexible

For use in household appliances such as washing machines, spin dryers and refrigerators. Generally unsuitable for outdoor use or industrial applications. Fine stranded copper core.



Product Code	Core Size mm	Type of Copper Conductor	Diameter mm	Current Capacity A	Max. Conductor Resistance at 20°C (Ohm/km)	Outer Sheath Colour	Inner Core Colour	Lengths or Cut-to-Length m	Minimum Bending Radius	Usage
3185Y0.75	0.75	Fine-Stranded	8.1	6	26	0		50, 100	5xD	
3185Y1.0	1	Fine-Stranded	8.6	10	19.5	\circ		5, 10, 25, 50, 100	5xD	Hayaahald annianaa
3185Y1.5	1.5	Fine-Stranded	10.3	16	13.3	0		50, 100	5xD	Household appliances
3185Y2.5	2.5	Fine-Stranded	12.1	25	7.95	0		50, 100	6xD	

Voltage: 300/500 V Maximum Operating Temperature: -15°C/70°C Short Circuit Temperature: 160°C Minimum Bending Radius: 5/6xD



Control Cables

P2CY 2 Core CY Control Flex

P3CY 3 Core CY Control Flex

P4CY 4 Core CY Control Flex

P5CY 5 Core CY Control Flex

P7CY 7 Core CY Control Flex

P3SY 3 Core SY Control Flex

P4SY 4 Core SY Control Flex

P5SY 5 Core SY Control Flex

P2YY 2 Core YY Control Flex

P3YY 3 Core YY Control Flex

P4YY 4 Core YY Control Flex

P5YY 5 Core YY Control Flex

P7YY 7 Core YY Control Flex

P12YY 12 Core YY Control Flex

CY Control Flex

Control cable suitable for measuring and monitoring of machinery in manufacturing, engineering and power stations, in heating or air conditioning, and other electrical systems in dry or damp interiors. These cables with copper screening are ideally suitable for interference free data and signal transmission in measuring and control technology. Flame Retardant according to IEC 60332-1. Tinned copper wire braiding for protection against electrical interference. IEC 60228. Number Coding according to VDE 0293. Fine stranded copper core.

P2CY 2 Core CY Control Flex

Control cable suitable for measuring and monitoring of machinery in manufacturing, engineering and power stations, in heating or air conditioning, and other electrical systems in dry or damp interiors. These cables with copper screening are ideally suitable for interference free data and signal transmission in measuring and control technology. Tinned copper wire braiding for protection from interference.



Product Code	Core Size mm	Type of Copper Conductor	Diameter mm	Current Capacity A	Max. Conductor Resistance at 20°C (Ohm/km)	Outer Sheath Colour	Inner Core Colour	Lengths or Cut-to-Length m	Minimum Bending Radius	Usage
P2CY0.5	0.5	Fine-Stranded	6.5	13	39	•	00	1	4xD	
P2CY0.75	0.75	Fine-Stranded	7	16	26		00	1, 100	4xD	
P2CY1.0	1	Fine-Stranded	7.2	20	19.5		02	1, 100	4xD	Measuring, monitoring and control
P2CY1.5	1.5	Fine-Stranded	8	24	13.3		00	1, 100	4xD	
P2CY2.5	2.5	Fine-Stranded	8.8	32	7.98		02	1	5xD	

Voltage: 300/500 V Min/Max Operating Temperature: -15°C/60°C Short Circuit Temperature: 150°C Minimum Bending Radius: 4/5xD

P3CY 3 Core CY Control Flex

Control cable suitable for measuring and monitoring of machinery in manufacturing, engineering and power stations, in heating or air conditioning, and other electrical systems in dry or damp interiors. These cables with copper screening are ideally suitable for interference free data and signal transmission in measuring and control technology. Tinned copper wire braiding for protection from interference.



Product Code	Core Size mm	Type of Copper Conductor	Diameter mm	Current Capacity A	Max. Conductor Resistance at 20°C (Ohm/km)	Outer Sheath Colour	Inner Core Colour	Lengths or Cut-to-Length m	Minimum Bending Radius	Usage
P3CY0.75	0.75	Fine-Stranded	7.3	16	26	•	000	1	4xD	
P3CY1.0	1	Fine-Stranded	7.5	20	19.5		000	1	4xD	Measuring, monitoring and control
P3CY1.5	1.5	Fine-Stranded	8.4	24	13.3		000	1, 100	5xD	

Voltage: 300/500 V Min/Max Operating Temperature: -15°C/60°C Short Circuit Temperature: 150°C Minimum Bending Radius: 4/5xD

P4CY 4 Core CY Control Flex

Control cable suitable for measuring and monitoring of machinery in manufacturing, engineering and power stations, in heating or air conditioning, and other electrical systems in dry or damp interiors. These cables with copper screening are ideally suitable for interference free data and signal transmission in measuring and control technology. Tinned copper wire braiding for protection from interference.



Certifications: ISO 9001 CA CE
Standard: BS EN 50525-2-11

Product Code	Core Size mm	Type of Copper Conductor	Diameter mm	Current Capacity A	Max. Conductor Resistance at 20°C (Ohm/km)	Outer Sheath Colour	Inner Core Colour	Lengths or Cut-to-Length m	Minimum Bending Radius	Usage
P4CY0.5	0.5	Fine-Stranded	7.2	13	39		0231	1	4xD	
P4CY0.75	0.75	Fine-Stranded	7.8	16	26		028	1	4xD	Measuring, monitoring and control
P4CY1.0	1	Fine-Stranded	8.3	20	19.5		0281	1	5xD	

Voltage: 300/500 V Min/Max Operating Temperature: -15°C/60°C Short Circuit Temperature: 150°C Minimum Bending Radius: 4/5xD

P5CY 5 Core CY Control Flex

Control cable suitable for measuring and monitoring of machinery in manufacturing, engineering and power stations, in heating or air conditioning, and other electrical systems in dry or damp interiors. These cables with copper screening are ideally suitable for interference free data and signal transmission in measuring and control technology. Tinned copper wire braiding for protection from interference.



Product Code	Core Size mm	Type of Copper Conductor	Diameter mm	Current Capacity A	Max. Conductor Resistance at 20°C (Ohm/km)	Outer Sheath Colour	Inner Core Colour	Lengths or Cut-to-Length m	Usage
P5CY0.75	0.75	Fine-Stranded	8.7	16	26		0284	1	Measuring, monitoring and control

Voltage: 300/500 V Min/Max Operating Temperature: -15°C/60°C Short Circuit Temperature: 150°C Minimum Bending Radius: 5xD

P7CY 7 Core CY Control Flex

Control cable suitable for measuring and monitoring of machinery in manufacturing, engineering and power stations, in heating or air conditioning, and other electrical systems in dry or damp interiors. These cables with copper screening are ideally suitable for interference free data and signal transmission in measuring and control technology. Tinned copper wire braiding for protection from interference.



Product Code	Core Size mm	Type of Copper Conductor	Diameter mm	Current Capacity A	Max. Conductor Resistance at 20°C (Ohm/km)	Outer Sheath Colour	Inner Core Colour	Lengths or Cut-to-Length m	Usage
P7CY0.75	0.75	Fine-Stranded	9.3	15	26		028456	1, 100	Measuring, monitoring and control

Voltage: 300/500 V Min/Max Operating Temperature: -15°C/60°C Short Circuit Temperature: 150°C Minimum Bending Radius: 5xD

SY Control Flex

Control cable suitable for measuring and monitoring of machinery in manufacturing, engineering and power stations, in heating or air conditioning, and other electrical systems in dry or damp interiors. Flame Retardant according to IEC 60332-1. Galvanised steel wire braiding for mechanical protection. IEC 60228. Number Coding according to VDE 0293. Fine stranded copper core. Clear outer sheath.

P3SY 3 Core SY Control Flex

Control cable suitable for measuring and monitoring of machinery in manufacturing, engineering and power stations, in heating or air conditioning, and other electrical systems in dry or damp interiors. Galvanised steel wire braiding for protection from mechanical damage.



Product Code	Core Size mm	Type of Copper Conductor	Diameter mm	Current Capacity A	Max. Conductor Resistance at 20°C (Ohm/km)	Outer Sheath Colour	Inner Core Colour	Lengths or Cut-to-Length m	Usage
P3SY1.5	1.5	Fine-Stranded	9.1	24	13.3	Clear	000	1, 100	Managerian manifesting and control
P3SY2.5	2.5	Fine-Stranded	10	32	7.98	Clear	000	1, 100	Measuring, monitoring and control

Voltage: 300/500 V Min/Max Operating Temperature: -15°C/60°C Short Circuit Temperature: 150°C Minimum Bending Radius: 5xD

P4SY 4 Core SY Control Flex

Control cable suitable for measuring and monitoring of machinery in manufacturing, engineering and power stations, in heating or air conditioning, and other electrical systems in dry or damp interiors. Galvanised steel wire braiding for protection from mechanical damage.



Product Code	Core Size mm	Type of Copper Conductor	Diameter mm	Current Capacity A	Max. Conductor Resistance at 20°C (Ohm/km)	Outer Sheath Colour	Inner Core Colour	Lengths or Cut-to-Length m	Usage
P4SY1.0	1	Fine-Stranded	9	20	19.5	Clear	0281	1	
P4SY1.5	1.5	Fine-Stranded	9.7	24	13.3	Clear	000	1, 100	Measuring, monitoring and control
P4SY2.5	2.5	Fine-Stranded	10.7	32	7.98	Clear	000	1, 100	

Voltage: 300/500 V Min/Max Operating Temperature: -15°C/60°C Short Circuit Temperature: 150°C Minimum Bending Radius: 5xD

P5SY 5 Core SY Control Flex

Control cable suitable for measuring and monitoring of machinery in manufacturing, engineering and power stations, in heating or air conditioning, and other electrical systems in dry or damp interiors. Galvanised steel wire braiding for protection from mechanical damage.



Product Code	Core Size mm	Type of Copper Conductor	Diameter mm	Current Capacity A	Max. Conductor Resistance at 20°C (Ohm/km)	Outer Sheath Colour	Inner Core Colour	Lengths or Cut-to-Length m	Usage
P5SY1.5	1.5	Fine-Stranded	10.5	24	13.3	Clear	02841	1, 100	Managerian manifesting and control
P5SY2.5	2.5	Fine-Stranded	11.6	32	7.98	Clear	0284	1, 100	Measuring, monitoring and control

Voltage: 300/500 V Min/Max Operating Temperature: -15°C/60°C Short Circuit Temperature: 150°C Minimum Bending Radius: 5xD

YY Control Flex

Control cable suitable for measuring and monitoring of machinery in manufacturing, engineering and power stations, in heating or air conditioning, and other electrical systems in dry or damp interiors. Flame Retardant according to IEC 60332-1. IEC 60228. Number Coding according to VDE 0293. Fine stranded copper core. Grey outer sheath.

P2YY 2 Core YY Control Flex

Control cable suitable for measuring and monitoring of machinery in manufacturing, engineering and power stations, in heating or air conditioning, and other electrical systems in dry or damp interiors. Fine stranded copper core. Grey outer sheath.



Product Code	Core Size mm	Type of Copper Conductor	Diameter mm	Current Capacity A	Max. Conductor Resistance at 20°C (Ohm/km)	Outer Sheath Colour	Inner Core Colour	Lengths or Cut-to-Length m	Usage
P2YY0.5	0.5	Fine-Stranded	5	8	39		02	1	
P2YY0.75	0.75	Fine-Stranded	5.5	14	26		00	1, 100	
P2YY1.0	1	Fine-Stranded	5.8	16	19.5		02	1, 100	Measuring, monitoring and control
P2YY1.5	1.5	Fine-Stranded	6.6	18	13.3		00	1, 100	
P2YY2.5	2.5	Fine-Stranded	7.4	25	7.98		02	1	

Voltage: 300/500 V Min/Max Operating Temperature: -15°C/60°C Short Circuit Temperature: 150°C Minimum Bending Radius: 10xD

P3YY 3 Core YY Control Flex

Control cable suitable for measuring and monitoring of machinery in manufacturing, engineering and power stations, in heating or air conditioning, and other electrical systems in dry or damp interiors. Fine stranded copper core. Grey outer sheath.



Product Code	Core Size mm	Type of Copper Conductor	Diameter mm	Current Capacity A	Max. Conductor Resistance at 20°C (Ohm/km)	Outer Sheath Colour	Inner Core Colour	Lengths or Cut-to-Length m	Usage
P3YY0.75	0.75	Fine-Stranded	5.8	14	26	•	001	1	
P3YY1.0	1	Fine-Stranded	6.2	16	19.5		000	1	Managina aradikada arada arkad
P3YY1.5	1.5	Fine-Stranded	7	18	13.3		001	1, 100	Measuring, monitoring and control
P3YY2.5	2.5	Fine-Stranded	8.1	25	7.98		000	1, 100	

Voltage: 300/500 V Min/Max Operating Temperature: -15°C/60°C Short Circuit Temperature: 150°C Minimum Bending Radius: 10xD

P4YY 4 Core YY Control Flex

Control cable suitable for measuring and monitoring of machinery in manufacturing, engineering and power stations, in heating or air conditioning, and other electrical systems in dry or damp interiors. Fine stranded copper core. Grey outer sheath.



Product Code	Core Size mm	Type of Copper Conductor	Diameter mm	Current Capacity A	Max. Conductor Resistance at 20°C (Ohm/km)	Outer Sheath Colour	Inner Core Colour	Lengths or Cut-to-Length m	Usage
P4YY0.75	0.75	Fine-Stranded	6.4	14	26		0281	1, 100	
P4YY1.0	1	Fine-Stranded	6.9	16	19.5		0281	1	Measuring, monitoring and control
P4YY1.5	1.5	Fine-Stranded	7.7	18	13.3		0231	1, 100	

Voltage: 300/500 V Min/Max Operating Temperature: -15°C/60°C Short Circuit Temperature: 150°C Minimum Bending Radius: 10xD

P5YY 5 Core YY Control Flex

Control cable suitable for measuring and monitoring of machinery in manufacturing, engineering and power stations, in heating or air conditioning, and other electrical systems in dry or damp interiors. Fine stranded copper core. Grey outer sheath.



Product Code	Core Size mm	Type of Copper Conductor	Diameter mm	Current Capacity A	Max. Conductor Resistance at 20°C (Ohm/km)	Outer Sheath Colour	Inner Core Colour	Lengths or Cut-to-Length m	Usage
P5YY1.5	1.5	Fine-Stranded	9	14	13.3	•	0004	1	Measuring, monitoring and control

Voltage: 300/500 V Min/Max Operating Temperature: -15°C/60°C Short Circuit Temperature: 150°C Minimum Bending Radius: 10xD

P7YY 7 Core YY Control Flex

Control cable suitable for measuring and monitoring of machinery in manufacturing, engineering and power stations, in heating or air conditioning, and other electrical systems in dry or damp interiors. Fine stranded copper core. Grey outer sheath.



Product Code	Core Size mm	Type of Copper Conductor	Diameter mm	Current Capacity A	Max. Conductor Resistance at 20°C (Ohm/km)	Outer Sheath Colour	Inner Core Colour	Lengths or Cut-to-Length m	Usage
P7YY0.75	0.75	Fine-Stranded	8.1	9	26	•	0284561	1, 100	Manageria and analysis
P7YY1.0	1	Fine-Stranded	8.9	10	19.5		000000	1	Measuring, monitoring and control

Voltage: 300/500 V Min/Max Operating Temperature: -15°C/60°C Short Circuit Temperature: 150°C Minimum Bending Radius: 10xD

P12YY 12 Core YY Control Flex

Control cable suitable for measuring and monitoring of machinery in manufacturing, engineering and power stations, in heating or air conditioning, and other electrical systems in dry or damp interiors. Fine stranded copper core. Grey outer sheath.



Product Code	Core Size mm	Type of Copper Conductor	Diameter mm	Current Capacity A	Max. Conductor Resistance at 20°C (Ohm/km)	Outer Sheath Colour	Inner Core Colour	Lengths or Cut-to-Length m	Usage
P12YY0.75	0.75	Fine-Stranded	12.8	7	26		023456789000	1	Measuring, monitoring and control

Voltage: 300/500 V Min/Max Operating Temperature: -15°C/60°C Short Circuit Temperature: 150°C Minimum Bending Radius: 10xD



Armoured Cables

Steel Wire Armoured (SWA) power and auxiliary control cables for use wherever there is risk of mechanical stress or mechanical damage, including underground and outdoors. The armour is used to reduce any risk of the cable getting pinched or damaged; the steel is used to protect the armoured cable. Suitable for direct burial use as well as surface clipping, trays, baskets, and free air.

6943X 3 Core Steel Wire Armoured

3 Core Steel Wire Armoured (SWA) power and auxiliary control cables for use wherever there is risk of mechanical stress or mechanical damage, including underground and outdoors. Suitable for direct burial use as well as surface clipping, trays, baskets, and free air.



Product Code	Core Size mm	Type of Copper Conductor	Diameter mm	Current Capacity A	Max. Conductor Resistance at 20°C (Ohm/km)	Outer Sheath Colour	Inner Core Colour	Lengths or Cut-to-Length m	Usage
6943X1.5	1.5	Stranded	11.5	23	12.1			10, 25, 100, 200	Outdoor lights
6943X2.5	2.5	Stranded	13.5	31	7.41			10, 25, 100, 150, 200	Outdoor power
6943X4.0	4.0	Stranded	14.5	42	4.61			100, 200	Outdoor power
6943X6.0	6.0	Stranded	15.5	53	3.08			100, 200	Outdoor power
6943X10.0	10.0	Stranded	18	73	1.83		000	100, 200	Outdoor power
6943X16.0	16.0	Stranded	29	94	1.15			100, 200	Outdoor power

Voltage: 600/1000 V Min/Max Operating Temperature: -20°C/90°C Short Circuit Temperature: 250°C Minimum Bending Radius: 8xD

6944X 4 Core Steel Wire Armoured

4 Core Steel Wire Armoured (SWA) power and auxiliary control cables for use wherever there is risk of mechanical stress or mechanical damage, including underground and outdoors. Suitable for direct burial use as well as surface clipping, trays, baskets, and free air.



Product Code	Core Size mm	Type of Copper Conductor	Diameter mm	Current Capacity A	Max. Conductor Resistance at 20°C (Ohm/km)	Outer Sheath Colour	Inner Core Colour	Lengths or Cut-to-Length m	Usage
6944X1.5	1.5	Stranded	12.5	27	12.1	•	0000	100, 200	Outdoor lights
6944X2.5	2.5	Stranded	14	36	7.41			100, 200	Outdoor power
6944X4.0	4.0	Stranded	15.5	49	4.61			100, 200	Outdoor power
6944X6.0	6.0	Stranded	17.5	62	3.08			100, 200	Outdoor power
6944X10.0	10.0	Stranded	19.5	85	1.83		••••	100, 200	Outdoor power
6944X16.0	16.0	Stranded	21.5	110	1.15			100, 200	Outdoor power

Voltage: 600/1000 V Min/Max Operating Temperature: -20°C/90°C Short Circuit Temperature: 250°C Minimum Bending Radius: 8xD

Solar Cables

Specially designed to be used in photovoltaic power systems. These cables are highly UV radiation resistant and operate in a wide range of ambient temperatures (usually from -40°C up to +90°C). They are weather resistant and guarantee long-life operation.

SOLAR4 Solar Cable

Specially designed to be used in photovoltaic power systems. These cables are highly UV radiation resistant and operate in a wide range of ambient temperatures (usually from -40°C up to +90°C). They are weather resistant and guarantee long-life operation.



Standard: EN 50618

Product Code	Core Size mm	Type of Tinned Copper Conductor	Diameter mm	Current Capacity A	Max. Conductor Resistance at 20°C (Ohm/km)	Outer Sheath Colour	Lengths or Cut-to-Length m	Usage
SOLAR4	4	Fine-Stranded	5.6	55	5.09		100, 500	Photovoltaic power systems

AC Voltage: 1000/1000 V DC Voltage: 1500/1500 V Min/Max Operating Temperature: -40°C/90°C

Short Circuit Temperature: 200°C Minimum Bending Radius: 5xD

SOLAR6 Solar Cable

Specially designed to be used in photovoltaic power systems. These cables are highly UV radiation resistant and operate in a wide range of ambient temperatures (usually from -40°C up to +90°C). They are weather resistant and guarantee long-life operation.



Max. Conductor Lengths or Product Core Type of Diameter Current Outer Usage Size Tinned Copper Capacity Resistance at 20°C Sheath Cut-to-Length mm Conductor Α (Ohm/km) Colour m SOLAR6 Fine-Stranded 70 100, 500 3.39 Photovoltaic power systems

AC Voltage: 1000/1000 V $\,$ DC Voltage: 1500/1500 V $\,$ Min/Max Operating Temperature: -40°C/90°C $\,$

Short Circuit Temperature: 200°C Minimum Bending Radius: 5xD



Firecross Fire Resistant Cables

2CFC 2 Core + CPC Firecross Cable

2CEFC 2 Core + CPC Enhanced

Firecross Cable

3CFC 3 Core + CPC Firecross Cable

4CFC 4 Core + CPC Firecross Cable 4CEFC 4 Core + CPC Enhanced

Firecross Cable

These cables ensure that emergency systems in buildings continue to operate in extreme fire conditions. The range is designed for fire-resistant applications including fire alarms, voice communication systems, emergency lighting systems, air conditioning and lift doors.

2CFC 2 Core + CPC Firecross Cable

Fire-resistant cables for fire alarms, voice communication systems, emergency lighting systems, air conditioning and lift doors.



Product Code	Core Size mm	Type of Copper Conductor	Diameter mm	Current Capacity A	Max. Conductor Resistance at 20°C (Ohm/km)	Outer Sheath Colour	Inner Core Colour	Lengths or Cut-to-Length m	Usage
2CFC1.5	1.5	Solid	7.85	19.5	12.1		•	100	
2CFC2.5	2.5	Solid	9.20	27	7.41			100	Fire alarms, emergency lighting and critical systems
2CFC4.0	4.0	Solid	11.90	36	4.61			100	

Voltage: 300/500 V Min/Max Operating Temperature: -40°C/90°C Short Circuit Temperature: 250°C Minimum Bending Radius: 6xD

2CEFC 2 Core + CPC **Enhanced Firecross Cable**

Fire-resistant cables for fire alarms, voice communication systems, emergency lighting systems, air conditioning and lift doors.



Product Code	Core Size mm	Type of Copper Conductor	Diameter mm	Current Capacity A	Max. Conductor Resistance at 20°C (Ohm/km)	Outer Sheath Colour	Inner Core Colour	Lengths or Cut-to-Length m	Usage
2CEFC1.5	1.5	Solid	8.25	19.5	12.1			100	Fire alarms, emergency lighting and critical systems

Voltage: 300/500 V Min/Max Operating Temperature: -40°C/90°C Short Circuit Temperature: 250°C Minimum Bending Radius: 6xD

Firecross Fire Resistant Cables

3CFC 3 Core + CPC Firecross Cable

Fire-resistant cables for fire alarms, voice communication systems, emergency lighting systems, air conditioning and lift doors.



Standard: BS 7629-1 Standard 60

∠

K

C

€

Product Code	Core Size mm	Type of Copper Conductor	Diameter mm	Current Capacity A	Max. Conductor Resistance at 20°C (Ohm/km)	Outer Sheath Colour	Inner Core Colour	Lengths or Cut-to-Length m	Usage
3CFC1.5	1.5	Solid	8.8	19.5	12.1			100	Fire players are supply lighting and evitical evetages
3CFC2.5	2.5	Solid	9.7	27	7.41			100	Fire alarms, emergency lighting and critical systems

Voltage: 300/500 V Min/Max Operating Temperature: -40°C/90°C Short Circuit Temperature: 250°C Minimum Bending Radius: 6xD

4CFC 4 Core + CPC Firecross Cable

Fire-resistant cables for fire alarms, voice communication systems, emergency lighting systems, air conditioning and lift doors.



Standard: BS 7629-1 Standard 60 ☐ CE

Product Code	Core Size mm	Type of Copper Conductor	Diameter mm	Current Capacity A	Max. Conductor Resistance at 20°C (Ohm/km)	Outer Sheath Colour	Inner Core Colour	Lengths or Cut-to-Length m	Usage
4CFC1.5	1.5	Solid	9.40	19.5	12.1			100	Fire playing amorganov lighting and exiting evetoms
4CFC2.5	2.5	Solid	11.60	27	7.41			100	Fire alarms, emergency lighting and critical systems

Voltage: 300/500 V Min/Max Operating Temperature: -40°C/90°C Short Circuit Temperature: 250°C Minimum Bending Radius: 6xD

4CEFC 4 Core + CPC Enhanced Firecross Cable

Fire-resistant cables for fire alarms, voice communication systems, emergency lighting systems, air conditioning and lift doors.



Product Code	Core Size mm	Type of Copper Conductor	Diameter mm	Current Capacity A	Max. Conductor Resistance at 20°C (Ohm/km)	Outer Sheath Colour	Inner Core Colour	Lengths or Cut-to-Length m	Usage
4CEFC1.5	1.5	Solid	9.70	19.5	4.61			100	Fire alarms, emergency lighting and critical systems

Voltage: 300/500 V Min/Max Operating Temperature: -40°C/90°C Short Circuit Temperature: 250°C Minimum Bending Radius: 6xD

Low Voltage Cables

ALARM CU 4 Core Alarm Cable

ALARM CU 6 Core Alarm Cable

ALARM CU 8 Core Alarm Cable

COAX Coaxial Cable

RG59 Coaxial Cable

SAT Satellite Cable

TWINSAT Satellite Cable (Twin)

CW2P 4 Core 2 Pair Telephone Flex

CW3P 6 Core 3 Pair Telephone Flex

CW4P 8 Core 4 Pair Telephone Flex

CW6P 12 Core 6 Pair Telephone Flex

BELL Bell Wire

SP Figure 8 Speaker Cable

ALARM CU 4 Core Alarm Cable

Four-core alarm cables for indoor alarm systems. Our alarm cables are stranded tinned copper wire with PVC insulation according to BS 4737. The cores are twisted in layers. All cables have a white PVC outer jacket.



Product Code	Core Size mm	Type of Copper Conductor	Diameter mm	Max. Conductor Resistance at 20°C (Ohm/km)	Outer Sheath Colour	Inner Core Colour	Lengths or Cut-to-Length m	Usage
ALARM CU 4 CORE	0.19	Stranded Tinned Copper	3.4	94.2	0		100	Indoor alarm systems

Voltage: 30 V Min/Max Operating Temperature: -20°C/80°C Short Circuit Temperature: 80°C Minimum Bending Radius: 50mm

ALARM CU 6 Core Alarm Cable

Six-core alarm cables for indoor alarm systems. Our alarm cables are stranded tinned copper wire with PVC insulation according to BS 4737. The cores are twisted in layers. All cables have a white PVC outer jacket.




Product Code	Core Size mm	Type of Copper Conductor	Diameter mm	Max. Conductor Resistance at 20°C (Ohm/km)	Outer Sheath Colour	Inner Core Colour	Lengths or Cut-to-Length m	Usage	
ALARM CU 6 CORE	0.19	Stranded Tinned Copper	4	94.2	0		100	Indoor alarm systems	

Voltage: 30 V Min/Max Operating Temperature: -20°C/80°C Short Circuit Temperature: 80°C Minimum Bending Radius: 60mm

ALARM CU 8 Core Alarm Cable

Eight-core alarm cables for indoor alarm systems. Our alarm cables are stranded tinned copper wire with PVC insulation according to BS 4737. The cores are twisted in layers. All cables have a white PVC outer jacket.



Product Code	Core Size mm	Type of Copper Conductor	Diameter mm	Max. Conductor Resistance at 20°C (Ohm/km)	Outer Sheath Colour	Inner Core Colour	Lengths or Cut-to-Length m	Usage
ALARM CU 8 CORE	0.19	Stranded Tinned Copper	4.4	94.2	0		100	Indoor alarm systems

Voltage: 30 V Min/Max Operating Temperature: -20°C/80°C Short Circuit Temperature: 80°C Minimum Bending Radius: 65mm

COAX Coaxial Cable

Used for indoor distributions of CATV networks and connections of SMATV systems which require low attenuations and high screening. 75 Ohm.



Product Code	Core Size mm	Type of Copper Conductor	Diameter mm	Max. Conductor Resistance at 20°C (Ohm/km)	Outer Sheath Colour	Lengths or Cut-to-Length m	Usage
COAX	1.02	Copper Clad Steel	6.8	75	0	100	Professional TV and CCTV systems, satellite, terrestrial and cable TV

Voltage: 30 V Min/Max Operating Temperature: -10°C/70°C Short Circuit Temperature: 100°C Minimum Bending Radius: 15xD

RG59 Coaxial Cable

Used for indoor distributions of CATV networks and connections of SMATV systems which require low attenuations and high screening. 44 Ohm.



Product Code	Core Size mm	Type of Copper Conductor	Diameter mm	Max. Conductor Resistance at 20°C (Ohm/km)	Outer Sheath Colour	Lengths or Cut-to-Length m	Usage
RG59	1	Copper Clad Steel	6	75		100	Low-power video and RF signal connections

Voltage: 30 V Min/Max Operating Temperature: -10°C/70°C Short Circuit Temperature: 100°C Minimum Bending Radius: 15xD

SAT Satellite Cable

Used for indoor distributions of CATV networks and connections of SMATV systems which require low attenuations and high screening. 75 Ohm.



Product Code	Core Size mm	Type of Copper Conductor	Diameter mm	Max. Conductor Resistance at 20°C (Ohm/km)	Outer Sheath Colour	Lengths or Cut-to-Length m	Usage
SAT	1.02	Solid Copper	6.8	21.8	0	5, 100, 250	Professional TV and CCTV systems, satellite, terrestrial and cable TV

Voltage: 30 V Min/Max Operating Temperature: -20°C/80°C Short Circuit Temperature: 80°C Minimum Bending Radius: 15xD

TWINSAT Satellite Cable (Twin)

Used for indoor distributions of CATV networks and connections of SMATV systems which require low attenuations and high screening. 75 Ohm. Also known as Shotgun Cable.



Product Code	Core Size mm	Type of Copper Conductor	Diameter mm	Max. Conductor Resistance at 20°C (Ohm/km)	Outer Sheath Colour	Lengths or Cut-to-Length m	Usage
TWINSAT	1.02	Solid Copper	6.8	75	0	25	Professional TV and CCTV systems, satellite, terrestrial and cable TV

Voltage: 30 V Min/Max Operating Temperature: -10°C/70°C Short Circuit Temperature: 100°C Minimum Bending Radius: 15xD

CW2P 4 Core 2 Pair Telephone Flex

Cables primarily designed for the interconnection of telephone equipment which is installed indoors. In addition these cables may be used for the interconnection of other communication and control equipment or low level signalling applications.



Pro	oduct de	Core Size mm	Type of Conductor	Diameter mm	Max. Conductor Resistance at 20°C (Ohm/km)	Outer Sheath Colour	Lengths or Cut-to-Length m	Usage
C١	W2P	1/0.5	Tinned Copper	0.9	93.25	0	10, 100	Telephones

Voltage: 30 V Min/Max Operating Temperature: -20°C/80°C Short Circuit Temperature: 80°C Minimum Bending Radius: 15xD

CW3P 6 Core 3 Pair Telephone Flex

Cables primarily designed for the interconnection of telephone equipment which is installed indoors. In addition these cables may be used for the interconnection of other communication and control equipment or low level signalling applications.



Product Code	Core Size mm	Type of Conductor	Diameter mm	Max. Conductor Resistance at 20°C (Ohm/km)	Outer Sheath Colour	Lengths or Cut-to-Length m	Usage
CW3P	1/0.5	Tinned Copper	0.9	93.25	0	100	Telephones

Voltage: 30 V Min/Max Operating Temperature: -20°C/80°C Short Circuit Temperature: 80°C Minimum Bending Radius: 15xD

CW4P 8 Core 4 Pair Telephone Flex

Cables primarily designed for the interconnection of telephone equipment which is installed indoors. In addition these cables may be used for the interconnection of other communication and control equipment or low level signalling applications.



Product Code	Core Size mm	Type of Conductor	Diameter mm	Max. Conductor Resistance at 20°C (Ohm/km)	Outer Sheath Colour	Lengths or Cut-to-Length m	Usage
CW4P	1/0.5	Tinned Copper	0.9	93.25	0	100	Telephones

Voltage: 30 V Min/Max Operating Temperature: -20°C/80°C Short Circuit Temperature: 80°C Minimum Bending Radius: 15xD

CW6P 12 Core 6 Pair Telephone Flex

Cables primarily designed for the interconnection of telephone equipment which is installed indoors. In addition these cables may be used for the interconnection of other communication and control equipment or low level signalling applications.



Product Code	Core Size mm	Type of Conductor	Diameter mm	Max. Conductor Resistance at 20°C (Ohm/km)	Outer Sheath Colour	Lengths or Cut-to-Length m	Usage
CW6P	1/0.5	Tinned Copper	0.9	93.25	0	100	Telephones

Voltage: 30 V Min/Max Operating Temperature: -20°C/80°C Short Circuit Temperature: 80°C Minimum Bending Radius: 15xD

BELL Bell Wire

For doorbell and buzzer systems. Cable supplied with red tracer.



Standard: UL758

Product Code	Core Size mm	Type of Conductor	Max. Diameter mm	Max. Conductor Resistance at 20°C (Ohm/km)	Outer Sheath Colour	Lengths or Cut-to-Length m	Usage
BELL	1/0.55	Bare Copper	1.6 x 3.3	89.5	0	10, 100	Doorbell and buzzer systems

Voltage: 30 V Min/Max Operating Temperature: -20°C/80°C Short Circuit Temperature: 80°C Minimum Bending Radius: 15xD

SP Figure 8 Speaker Flex Cable

For audio installations.



Certifications: ISO 9001 CA CE

Standard: UL758

Product Code	Strands	Type of Conductor	Core Size mm	Max. Diameter mm	Max. Conductor Resistance at 20°C (Ohm/km)	Outer Sheath Colour	Lengths or Cut-to-Length m	Minimum Bending Radius	Usage
SP13	13	Bare Copper	13/0.2	2.1 x 4.3	60.7	0	10, 100	35mm	
SP24	24	Bare Copper	24/0.2	2.4 x 4.8	24.5	\circ	10	40mm	
SP28	28	Bare Copper	28/0.2	2.6 x 5.2	20.1	0	10	45mm	Audia installations
SP42	42	Bare Copper	42/0.2	3.0 x 6.0	13.2	\circ	100	50mm	Audio installations
SP47	47	Bare Copper	47/0.2	3.2 x 6.4	11.8	0	10	54mm	
SP79	79	Bare Copper	79/0.2	3.5 x 7.0	8.5	0	25	55mm	

Voltage: 30 V Min/Max Operating Temperature: -20°C/80°C Short Circuit Temperature: 80°C Minimum Bending Radius: 35/55mm

Data Cables

CAT5e-PVC UTP PVC Data Cable
CAT5e LSZH Data Cable
CAT6 UTP PVC Data Cable

CAT6e LSZH Data Cable CAT6A LSZH Data Cable

CAT5e UTP PVC Data Cable

PVC sheath cable with colour coded cores twisted in pairs. For indoor use. Suitable for networking applications.



	roduct Code	Core Size mm	Type of Copper Conductor	Diameter mm	Max. Conductor Resistance at 20°C (Ohm/km)	Outer Sheath Colour	Inner Core Colour	Lengths or Cut-to-Length m	Usage
(CAT5e-PVC	0.49	Bare Copper	5.1	9.5		0000	305	Networking applications

Voltage: 30 V Min/Max Operating Temperature: -20°C/60°C Short Circuit Temperature: 100°C Minimum Bending Radius: 8xD

CAT5e LSZH Data Cable

Low Smoke Zero Halogen sheath cable with colour coded cores twisted in pairs. For indoor use. Suitable for networking applications.



Product Code	Core Size mm	Type of Copper Conductor	Diameter mm	Max. Conductor Resistance at 20°C (Ohm/km)	Outer Sheath Colour	Inner Core Colour	Lengths or Cut-to-Length m	Usage
CAT5e-LSZH	0.49	Bare Copper	5.2	9.5			305	Networking applications

Voltage: 30 V Min/Max Operating Temperature: -20°C/60°C Short Circuit Temperature: 100°C Minimum Bending Radius: 8xD

CAT6 UTP PVC Data Cable

PVC sheath cable with colour coded cores twisted in pairs. For indoor use. Suitable for high speed 10-Gigabit Ethernet networking applications.



Product Code	Core Size mm	Type of Copper Conductor	Diameter mm	Max. Conductor Resistance at 20°C (Ohm/km)	Outer Sheath Colour	Inner Core Colour	Lengths or Cut-to-Length m	Usage
CAT6-PVC	0.55	Bare Copper	6.3	9.5			305	10-Gigabit Ethernet networking applications

Voltage: 30 V Min/Max Operating Temperature: -20°C/60°C Short Circuit Temperature: 100°C Minimum Bending Radius: 8xD

CAT6e LSZH Data Cable

Low Smoke Zero Halogen sheath cable with colour coded cores twisted in pairs. For indoor use. Suitable for high speed 10-Gigabit Ethernet networking applications.



Certifications: ISO 9001 **∠K C € Standards:** TIA/EIA 568C EN60754-1-2 EN61034

Product Code	Core Size mm	Type of Copper Conductor	Diameter mm	Max. Conductor Resistance at 20°C (Ohm/km)	Outer Sheath Colour	Inner Core Colour	Lengths or Cut-to-Length m	Usage
CAT6e-LSZH	0.55	Bare Copper	6.4	9.5			305	10-Gigabit Ethernet networking applications

Voltage: 30 V Min/Max Operating Temperature: -20°C/60°C Short Circuit Temperature: 100°C Minimum Bending Radius: 8xD

CAT6A LSZH Data Cable

Low Smoke Zero Halogen Cat6A cables have a bandwidth of 500Mhz and are required to support data transmission rates of 10-Gigabit Ethernet. Their larger diameter conductors make them ideal for high power 'Power over Ethernet' (PoE) applications.



Certifications: ISO 9001 **CK C€ Standards:** TIA/EIA 568C EN60754-1-2 EN61034

Product Code	Core Size mm	Type of Copper Conductor	Diameter mm	Max. Conductor Resistance at 20°C (Ohm/km)	Outer Sheath Colour	Inner Core Colour	Lengths or Cut-to-Length m	Usage
CAT6A-LSZH	0.585	Bare Copper	7.5	9.5	0		305	10-Gigabit Ethernet networking applications

Voltage: 30 V Min/Max Operating Temperature: -20°C/60°C Short Circuit Temperature: 100°C Minimum Bending Radius: 8xD



Bell Wire Cable Clips



Product Code	CCBELLW100
Size	4.5mm
Colour	0
Box Quantity	100

Coaxial & Satellite Cable Clips







Product Code	CCCOAX7BK100	CCCOAX7BR100	CCCOAX7WH100
Size	7mm	7mm	7mm
Colour	•		0
Box Quantity	100	100	100

Round Cable Clips













Product Code	CCR3-5W100	CCR4-5W100	CCR6-7W100	CCR8W100	CCR8G100	CCR9-11W100
Size	3-5mm	4-5mm	6-7mm	8mm	8mm	9-11mm
Colour	0	0	0	0		0
Box Quantity	100	100	100	100	100	100

Twin & Earth Cable Clips



Product Code	CCTE1G100	CCTE1.5G100	CCTE2.5G100	CCTE4G100	CCTE6G100	CCTE10G100
Size	1mm	1.5mm	2.5mm	4mm	6mm	10mm
Colour						
Box Quantity	100	100	100	100	100	100



Twin & Earth Double Cable Clips



Product Code	CCTED1.5G100	CCTED2.5G100		
Size	1.5mm	2.5mm		
Colour	•	•		
Box Quantity	100	100		

SWA Cleats







Product Code	CC5CLEATB25	CC6CLEATB25	CC7CLEATB25
Size	13mm	15mm	18mm
Colour	•	•	•
Box Quantity	25	25	25

Earth Clamps



Product Code	EC175	
Size	12-32mm pipe diameter. A-D (10mm² max)	
Box Quantity	5	



Material

- Impact resistant, UV-stabilised Polyethylene (High Density) HDPE
- Halogen-free
- High Grade carbon steel nails with zinc coating (8 μm)



Applications

- For interior and exterior use
- Suitable for wood, compressed board and mortar



Temperature Range

- Installation: -20°C / + 50°C
- In operation: -40°C / +80°C

Prices quoted are for UK Mainland only.

For other locations, please contact our Sales Office.

Date of delivery

For items in stock, same day dispatch and next day delivery is available. Please discuss your individual requirements with our sales office. A delivery date should be advised at time of placing your order.

For out-of-stock items, where possible, an estimated delivery time will be advised at the time of order.

Please note that the estimated delivery date does not form part of the contract.

Time of delivery

Standard service is any time between 8am and 6pm. Timed deliveries can be made but at an extra cost.

In some instances it may be more convenient to have items delivered to a site address. In the unlikely event that the goods do not arrive before 6pm (for standard service, or for a timed delivery), please let us know the following or same day. Additional charges may apply.

Meeting the delivery

Someone will need to be at the delivery address on the day of delivery.

The delivery should be inspected before signing the delivery note.*

If there is no-one available to sign for delivery, arrangements will be made to re-deliver at an additional cost.

*If parcels are damaged or have been tampered with in any way they should not be signed for unless marked 'DAMAGED' or 'SHORT DELIVERED'.

No claim for damage in transit or shortage will be accepted if signed for 'RECEIVED IN GOOD CONDITION' or 'UNCHECKED' or 'NOT EXAMINED'.

Please note that, due to Health and Safety legislation, the driver is only allowed to deliver to the nearest hard standing (pavement or driveway) and is not required to carry goods up any steps.

Where pallet delivery has been arranged, please ensure suitable equipment is located on site, and is operated by trained and/or certified staff.

Within 24 hours of receiving goods, please unwrap and thoroughly inspect goods. Any visible fault or missing parts must be reported to Pitacs immediately otherwise goods shall be deemed to be accepted.

A delivery note will be provide with your delivery to enable you to check that all goods are present.

Electrical cable is a mission and safety critical component and should only be installed by a qualified electrician in accordance with BS7671 and local planning regulations.

For full terms and conditions

Please visit www.pitacs.com

PIT CS Terms & Conditions

- The definitions and rules of interpretation in this condition apply in these conditions. Buyer: the person, firm or company who purchases the Goods from the Seller. Contract: any contract between the Seller and the Buyer for the sale and purchase of the Goods, incorporating these conditions.
- mode pursuing these conditions.

 Delivery Point the place where delivery of the Goods is to take place under condition 4.

 Goods: any goods agreed in the Contract to be supplied to the Buyer by the Seller (including any part or parts of them).
- pens or treem).
 Seller: Placs Limited trading as Ultraheat, Aeon, or TIME, TIME Cables, TIME LED, TIME Cable Clips, TIME panel light, et as well as trading as TIME (registered in England and Wales with company number (0250544).

- number (120/15544).
 Specification: any specification for the Goods, including any related plans and drawings, that is agreed by the Buyer and the Seller.
 Words in the singular include the plural and in the plural include the singular.
 A reference to one gender includes a reference to the other gender.
 Condition headings do not affect the interpretation of these conditions.
 A reference to a statute or statutory provision is a reference to such statute or provision as amended or re-enacted. A reference to a statute or statutory provision is a reference to such statute or statutory provision is a mended or re-enacted. A reference to a statute or statutory provision is a mended or re-enacted. A reference to a statute or statutory provision is a mended or re-enacted. A reference to a statute or statutory provision is a mended or re-enacted. A reference to a statute or statutory provision is a mended or re-enacted.
- us stanue or stanuary provision, as amended or re-enacted.

 1.12 Any phrase introduced by the terms including, include, in particular or similar expression shall be construed as illustrative and shall not limit the sense of the words preceding those terms.

 1.13 A reference to writing or written includes faxes and e-mails.

- Subject to any variation under condition 2.3 the Contract shall be on these conditions to the exclusion of all other terms and conditions (including any terms or conditions which the Buyer purports to apply under any purchase order, confirming not or core. Specification or other document) or which are implied by taxle, custom or coarse of dealing.
- custom or course of dealing.

 No terms or conditions endorsed on, delivered with or contained in the Buyer's purchase order, confirmation of order, Specification or other document shall form part of the Contract simply as a result of such document being referred to in the Contract. These conditions apply to all the Seler's sales and any variation to these conditions and any representations about the Scode's fault have no effect unless expressly apreciate in writing and signed by a director of the Seler's. The Buyer acknowledges that it has not relied on any statement, promise or representation made or given by or one beard of the Seller's list not set out in the Contract. Nothing in this condition shall exclude or limit the Seller's liability for frauddient misrepresentation.
- Each order or acceptance of a quotation for Goods by the Buyer from the Seller shall be deemed to be an offer by the Buyer to buy Goods subject to these conditions.
- No order placed by the Buyer shall be deemed to be accepted by the Seller until a written acknowledgement of order is assued by the Seller or (if earlier) the Seller delivers the Goods to the Buyer. The Buyer shall ensure that the terms of its order and any applicable Specification are complete and 2.5
- accurate

 Any quotation is given on the basis that no Contract shall come into existence until the Seller despatche
 an acknowledgement of order to the Buyer or (if earlier) the Seller delivers the Goods to the Buyer. Any
 quotation is valid for a period of 30 days only from its date, provided that the Seller has not previously
 withfrawn it

- Description
 The quantity and description of the Goods shall be as set out in the Seller's quotation or acknowledge.
- All samples, drawings, descriptive matter, Specifications and advertising issued by the Seller and any descriptions or illustrations contained in the Seller's catalogues or brochures are issued or published for the sode purpose of giving an approximate idea of the Goods described in them. They shall not form part of the Contract and no sale is a sale by sample.
- Contract and no sale is a sale by sample.

 To the estant that the Goods are to be manufactured in accordance with a Specification supplied by the Buyer, the Buyer shall indemnify the Soller against all liabilities, costs, expenses, damages and losess (including any direct, indirect or consequential classes, loss of profit, loss of reputation and all interest, considerable and the second of t

- Unless otherwise agreed in writing by the Seller, delivery of the Goods shall take place at the Seller's place of business. Delivery is completed on the completion of loading of the Goods at the Delivery Point. The Buyer shall take delivery of the Goods within 10 days of the Seller giving notice that the Goods are ready for delivery.

- The Buyer shall take delivery of the Goods within 10 days of the Setter giving notice that the carealy for delivery.

 Any dates specified by the Selfer for delivery of the Goods are instead to be an estimate (and not of the sessence) and time for delivery shall be the made of the sessence by notice. If no dates are so specified, delivery shall be within a reasonable time. Subject to the other provisions of these conditions, the Selfer shall not be liable for any direct, indirect or consequential loss (all three of which terms include, without limitation, pure economic loss, loss of pollisions of business, delipsed not gloowlall and similar loss, locals, damages, charges or sepanses caused directly or indirectly by any delay in the delivery of the Goods (even if caused by the Selfer's negligence), nor shall any delay entitle the Goods are read for delivery or far nor forth of the Goods within 10 days of the Selfer's negligence of the Selfer's negligence

- risk in the Goods shall pass to the Buyer (including for loss or damage caused by the Seller's negligence); the Goods shall be deemed to have been delivered at 90.0 am on the tentifical gather the day or which the Seller molified the Buyer that the Goods were ready for delivery, and the Seller may store the Goods unif delivery, whereupon the Buyer shall be liable for all related costs and expenses (including, without limitation, storage and insurance). If 10 days after the day on which the Seller mosfet de the buyer that the Goods were ready for delivery the Buyer has not taken or accepted delivery of them, the Seller may, as an atternative or in addition to its rights under condition 45(i), resell or otherwise dispose of part or all of the Goods and, after deducting reasonable storage and selling costs, account to the Buyer for any excess over the price of the Goods or charge the Buyer for any storath Beboth the price of the Goods.

- Buyer for any shortfall below the price of the Goods. The Buyer shall provide at the Delivery Portia and at its expense adequate and appropriate equipment and manual bloom for loading the Goods. The Seller's delivery personnel shall not be required to: deliver Goods to any place at the Delivery Point beyond the ground level hard surface nearest to the Seller's whick; nor carry Goods up steps. The Seller may deliver the Goods by separate instalments. Each separate instalment shall be invoiced and paid for in accordance with the provisions of the Contract. Any delay in delivery or defect in an instalment shall not entitle the Buyer to cancel any other instalment.
- shall not entitle the Buyer to cancel any other installment.

 4.10 Each installment shall be a separate Contract and no cancellation or termination of any one Contract relating to an installment shall entitle the Buyer to repuddisor or carcel any other Contract or installment.

 4.11 Urless the Buyer has ordered and paid for a special timed delivery at a time and place agreed by the Seller, the time of delivery shall be at any time on the date of delivery between the and and Sprin.

 4.12 The Buyer or its representative shall attend at the Delivery Point on the date and at the time of delivery and shall.

- and shalt:

 In the presentative shall attend at the Delivery Point on the date and at the time of delivery and shalt:

 forthwith inspect the outside of all packages before signing the delivery note on which note the inspector shall record all and any demage or short delivery; and within 24 hours of delivery:

 unpack and throughly inspect the Goods received; and check the Goods received; and check the Goods received against the Goods redered; and retain the packaging and delivery documentation of any faulty or imperfect Goods for inspection by the Seller; and not install, adapt, sell or dispose of (nor permit any other parson to locate). and stall, adapt, sell or dispose of (nor permit any other person to install, adapt, sell or dispose of) any swhich the Buyer and/or the person inspecting the delivered Goods has found to be faulty, imperfect, implete.

- Non-delivery

 The quantity of any consignment of Goods as recorded by the Seller on despatch from the Seller's place of business shall be conclusive evidence of the quantity received by the Buyer on delivery unless the Buyer can provide conclusive evidence proving the contrary.

 The Seller's hall not be liable for any non-delivery of Goods (even if caused by the Seller's negligence) unless the Buyer gives written notice to the Seller of the non-delivery within 4 days of the date when the Goods would in the ordinary course of events have been received.

 Any liability of the Seller for non-delivery of the Goods shall be limited to replacing the Goods within a reasonable time or issuing a credit note at the pro rata Contract rate against any invoice raised for such Goods.

- The Goods are at the risk of the Buyer from the time of delivery
- The Goods are at the risk of the Buyer from the time of delivery.

 All Goods supplied by the Seller free of charge means and all times the property of the Seller unless and until the Seller has agreed in writing to sell such Goods to the Buyer and has received payment in full in accordance with sub-condition 63 below. Samples supplied by the Seller free of heapings may be used for display purposes only and shall be returned (at the Buyer's expense) to the Seller complete and in saleable condition within a finantial or place to the Buyer seller has received in full (in cash or cleared funds) all sums due to it in respect of:

 the Goods and sums due to it in respect of:
 the Goods and some are or which become due to the Seller from the Buyer on any account. Utilitif ownership of the Goods has passed to the Buyer, the Buyer shall:
 hold the Goods on a flicticarly basis as the Seller's ballete;
 store the Goods of a rico cost to the Seller's spearately from all other goods of the Buyer or any third party in such a way that they remain readily identifiable as the Seller's property.

- not destroy deface or obscure any identifying mark or packag

- maintain the Goods in satisfactory condition and keep them insured on the Seller's behalf for their full price against all risks to the reasonable satisfaction of the Seller from the date of delivery. On request the Buyer shall produce the policy of insurance to the Seller; on the Seller such seller such information relating to the Goods as the Seller may require from time to time. The Buyer may resell the Goods before ownership has passed to it solely on the following conditions: any sale shall be Goods before ownership that pushes at full market value; it does so as principal and not as the Seller's agent; and ownership of the Goods shall pass from the Seller to the Buyer immediately before the time at which resale by the Buyer cocurs.

- ownership of the Goods shall pass from the Seller to the Buyer immediately before the time at which resale by the Buyer occurs.

 The Buyer's right to possession of the Goods shall terminate immediately if:
 the Buyer has a banknutyby order made against him or makes an arrangement or composition with his creditors, or otherwise takes the benefit of any statutory provision for the time being in force for the relief intowherd bettors, or (bleng to aboy corporate) convenes a meeting of creditors, (whether formal or intowherd bettors, or (bleng to aboy corporate) convenes a meeting of creditors, (whether formal or informal), or enters into liquidation (whether voluntary or compulsory) except a solvent voluntary liquidation for the purpose only of reconstruction or an antigenation, or has a receiver andprint annager, administrator or administrative receiver apoprinted of its undertaking or any part thereof, or documents are filled with the court for the apprehend of an administrator of the Buyer or roles defined in paragraph 14 of Schedule 15 to the insolvency Act 1980; or a resultion is passed or a petition presented or any court for the window, or 15 to the purpose or 15

- The Seller may at any time:
 require the Buyer to deliver up all Goods in its possession that have not been resold, or irrevocably
 require the Buyer to deliver up all Goods in its possession that have not been resold, or irrevocably
 recoprated in another product, and
 if the Buyer fails to do so promptly, enter any premises of the Buyer or of any third party where the Goods
 are stored in code to necover them.

 The Seller shall be entitled to recover payment for the Goods notwithstanding that ownership of any of the
 Goods has not passed from the Seller.

 The Buyer grants the Seller, its agents and employees an irrevocable licence at any time to enter any
 permises where the Goods are or may be stored in order to inspect them, or, where the Buyer's right to
 possession has terminated, to recover them.

 Where the Seller is unable to determine whether any Goods are the goods in respect of which the Buyer's
 right to possession has terminated, the Buyer shall be deemed to have sold all goods of the kind sold by the
 Seller to the Buyer in the order in which they were invoiced to the Buyer.

 Or termination of the Contract, however caused, the Seller's (but not the Buyer's) rights contained in this
 condition 6 shall remain in effect.

- Unless otherwise agreed by the Seller in writing, the price for the Goods shall be the price set out in the Seller's price list published on the date of delivery or deemed delivery. The price for the Goods shall be:
- exclusive of any value added tax (VAT), which the Buyer shall additionally be liable to pay to the Seller at the prevailing rate, subject to the receipt of a valid VAT invoice; and
- exclusive of all costs or charges in relation to packaging, loading, unloading, carriage and insurance, all of which arounts the Buyer shall pay in addition when it is due to pay for the Goods provided that in respect of Goods delivered within Great Britain for price of Goods shall include: packaging, loading, unloading, and an element of insurance cover (for details of which cover please contact the Seller); and

- the Seller); and (for each order that is confirmed by the Seller to exceed its minimum order quantity in respect of that product type and delivery destination) the cost of carriage. The Seller may, by giving notice to the Buyer at any time before delivery, increase the price of the Goods to reflect any increase in the cost of the Goods that is due beto: any request by the Buyer to change the delivery date(s), quantities or types of Goods ordered, or the Specification, or ...
- any delay caused by any instructions of the Buyer or failure of the Buyer to give the Seller adequate or accurate information or instructions.

- reyment.

 Thisses otherwise agreed, the Buyer shall pay in full the price for the Goods in pounds stefring (GBP) or other currency as indicated on the invoice or proforms at the time of placing its order with the Seller. Any payment deferral, could, return or prompt payment discount terms granted to the Buyer by the Seller may be changed or cancelled at any time.

- payment extended a range of the controlled at any time.

 Subject to condition 8.4 payment of the full balance of the price for the Goods is due in pounds sterling on the due date as stated on the invoice.

 Time for payment shall be of the assence.

 No payment shall be deemed to have been received until the Selfer has received cleared funds.

 All payments payable to the Selfer under the Contract shall become due immediately on its termination, however caused, despite any other provision.

 The Buyer shall make all payments due under the Contract in full without any deduction whether by way of self-off, counterfaction, discount, abstement or otherwise unless the Buyer has a vaid count order requiring an amount equal to such deduction to be paid by the Selfer to the Buyer. The Selfer may at any time, without limiting any other rights or remedies it may have, set-off any amount owing to it by the Buyer against any amount payable by the Selfer to the Buyer.
- amount payable by the Seller to the Buyer.

 If the Buyer falls by pay he seller any part due pursuant to the Contract, the Buyer shall be liable to pay lifes payer falls by pay he seller any part due pursuant to the Contract, the Buyer falls be liable to pay lifes pay falls by pay he seller any pay he seller any payment a made, whether before or after any judgment. The Buyer shall pay the interest together with the overdue amount. The Sulter reserves the right to elect to claim interest and size payment compensation under the Late Payment of Commercial Debts (interest) Act 1998.

 Should the Seller to engined to enforce the terms of the Contract against the Buyer (including, without limitation, to recover the price of the Goods) then the Buyer will indemnify the Seller against all costs and expenses including professional and legal costs and expenses on the full demnify basis guildred or incurred by the Seller arising out of or in connection with the Seller enforcing the terms of the Contract.

- Quality
 When the Seller is not the manufacturer of the Goods, the Seller shall endeavour to transfer to the Buyer
 the benefit of any warranty or guarantee given to the Seller.
 The Seller warrants that (subject to the other provisions of these conditions):
 on delivery, and for a period of 12 months from the date of delivery (Warranty Period), the Goods shall:
 conform in all material respects with their description and any applicable Specification;
 be refer from material defects in design, naturalist and workmanufic,
 be of satisfactory quality within the meaning of the Selle of Goods Act 1979; and

- be of satisfactory quality within the meaning of the Sale of Goods Act 1979; and be reasonably fire any particular purpose of which the Goods are being bought if the Buyer had made known that purpose to the Seller in writing and the Seller has confirmed in writing that it is reasonable for the Buyer to rely on the sist and judgement of the Seller, and on delivery, the products shall be free from material defects resulting from faulty manufacture or workmanship; for the following periods:
 Electrical only or duel fuel radiators and towel rails: 12 months
 LED lamps, filtings and associated accessories: 1, 2, 3 or 5 years, as stated in the literature provided with the product at the point of sale,
 LED Light Panels: 3 or 5 years, as stated in the literature provided with the product at the point of sale,
 Water Treatment Products: Magnetic Filter and Electrolyte's Scale Reducer: 2 Years on delivery, and for a period of 5 years from the date of delivery, Ultrahead Premier Range, (excluding Coods falling within the foregoing condition 9 2(b)) shall be free from material defects resulting from faulty manufacture or workmanship; and

- manufacture or workmaship; and on dieleying All Parties of Seleving (Market or Workmaship; and on dieleying All On partied of 10 years from the date of delivery, Ultraheat Compact 4, and Ultraheat Premiere Authinium additions, (woodsding Goods falling within the foregoing conditions 9.2(b) or (c)) shall be free from material delices resulting from fault pursuaufacture or workmaship; and on delivery, and for a period of 20 years from the date of delivery, conditional warranty on Ason Saliniess state protocute feedings Goods falling within the foregoing conditions 9.2(b); (c) or (g) shall be fee from leakage resulting from material defects due to faulty manufacture or workmaship. (Conditional means we would need to be informed if the system is an open system that is feel by mains water or direct hot on delivery, and for a next from the Asson of delivery and for a next from the Asson of delivery.
- eater cylinizer);
 and edivery, and for a period of 10 years from the date of delivery, conditional warranty on Aeon Aluminiu
 roducts (excluding Goods falling within the foregoing conditions 9.2(b), (c), (d) or (e)) shall be free from
 askage resulting from material defects due to faulty manufacture or workmanship. (Conditional means
 we would need to be informed if the system is an open system that is fed by mains water or direct hot
 alter cylinder).
- The Seller shall not be liable for a breach of any of the warranties in condition 9.2 unless
- The Seller shall not be liable for a breach of any of the warrantes in condition 9.2 unless:

 The Buyer has completed with its obligations under these terms and conditions, in particular (without limitation)
 the Buyer's obligations pursuant to condition 4.12 above to inspect all Goods upon and immediately
 following delivery and notify the Selter promptly and in full of faulty, imperfect or incomplete Goods, and
 the Buyer gives written notice of the defect to the Seller during the applicable warranty period set out in
 condition 9.2 within a reasonable time of discovery that some or all of the Goods do not comply with the
 warrantes in condition 9.2 and, if the defect is as a result of damage in transit to the carrier, within 3 days of
 the time when the Buyer discovers or ought to have discovered the defect; and
- the time when the Buyer discovers or ought to have discovered the defect, and the Seller is given a reasonable opportunity after receiving the notice of examining such Goods and the Buyer (if asked to do so by the Seller) returns such Goods to the Seller's place of business at the Seller's cost for the examination to take place there.

 The Seller shall not be liable for a breach of any of the warranties in condition 9.2 if: the Buyer makes any further use of such Goods after giving such notice; or the defect arises because the Buyer field to follow the Seller's not or written instructions as to the storage, ristaliation, commissioning, use or maintenance of the Goods or (if there are none) good trade practice; or the serial numbers on the Goods have been removed, erased, concealed or for any other reason are unavailable; or

- unavailabue; or the defect in question arises in whole or in part from reasonable wear and tear, wilful damage, negligence or ahnormal storage or working conditions; or

- the Goods have not been installed with reasonable competence and in accordance with the Buyer alters or repairs such Goods without the written consent of the Seller, or the detect arises as a result of the Seller following any drawing, design or Specification supplied by the Buyer, or
- Buyer, or
 the Goods (life) from their description or the Specification as a result of changes made to ensure they
 comply with applicable statutory or regulatory requirements.
 Subject to condition 9.3 and condition 9.4, if any of the Goods on to conform with either of the warrarties in
 condition 9.2 the Selet and all its opicin repair or replace such Goods (or the defective part) or refund the
 price of such Goods at the pro rata Contract rate provided that, if the Seller so requires the Buyer shall, at
 the Seller's expense, return the Goods or the part of such Goods which is defective to the Seller
 if the Seller complies with condition 9.5 it shall have no further fability for a breach of any of the warrarties
 in condition 9.2 in respect of such Goods. Any Goods replaced shall be being to the Seller and any repaired or replacement Goods shall be guaranteed
 on these terms for the unexpixed portion of the applicable warranty period set out in condition 9.2.

 The terms implied by sections 13 to 15 of the Sale of Goods Act 1979 are, to the fullest extent permitted by
 law, excluded from the Contract.

 These conditions shall apply to any repaired or replacement Goods supplied by the Seller.

- Subject to condition 4, condition 5 and condition 9, the following provisions set out the entire financial liability of the Seller (including any liability for the acts or omissions of its employees, agents and sub-contractors) to the Buyer in respect of:

 any breach of these conditions;
- any use made or resale by the Buyer of any of the Goods, or of any product incorporating any of the Goods; and
- any representation, statement or tortious act or omission including negligence arising under or in connection with the Contract. with the Collifact. All warrantse, conditions and other terms implied by stabule or common law (save for the conditions implied by scation 12 of the Sale of Goods Act 1979) are, to the fullest extent permitted by law, excluded from the Conditions.
- Nothing in these conditions excludes or limits the liability of the Seller: for death or personal injury caused by the Seller's negligence, or the negligence of its employees, agents

- for death or personal injury caused by the Seller's negligence, or the negligence of its employees, agents or sub-contracture, or under section 2(3) of the Consumer Protection Act 1987; or for any matter which it would be illegal for the Seller to exclude or attempt to exclude its liability; or for frau dor fraudiunt misrepresentation.

 Subject to condition 10.2 and condition 10.3: the Seller's total falloilly in contract, not influenting negligence or breach of statutory duty), misrepresentation, restitution or otherwise, arising in connection with the performance or contemplated performance of the Contract shall be influented to the Contract price and the Seller's total intends to the Contract price, and the Seller's total inconnection with the Contract, whether in contract, fort (including negligence), breach of statutory duty, or otherwise.

 The Buyer acknowledges and agrees that it is a business customer by virtue of the Goods being received by it for business purposes.

 The Buyer acknowledges and agrees that it is a business customer by virtue of the Goods being received by it for business purposes.

- it has freely agreed to them; they are reasonable and formed the basis for setting the price of the Goods;
- it freely accepts the risks associated with them; and it is able to insure itself against all or some of those risks should it so desire.

- The Seller may at any time assign, transfer, mortgage, charge, sub-contract, declare a trust over or deal in any other manner with any or all of its rights or obligations under the Contract or any part of it to any person, firm or comeany.
- person, firm or company.

 The Buyer shall not be entitled to assign, transfer, mortgage, charge, sub-contract, declare a trust over or otherwise deal in any other manner with any or all of its rights or obligations under the Contract or any part of it without the prior written consent of the Seller.

- Termination

 Whoto Ilmiling its other rights or remedies, the Seller may terminate the Contract with immediate effect by giving withan notice to the Buyer or the Buyer commits a material breach of any term of the Contract and (if such breach is remediable) fails to remedy that breach within 14 days of the Buyer being notified in writing to do so, the Buyer takes any step or action in connection with those events set out in condition 6.6; the Buyer stakes in threatens to cases or threatens to cases to carry on all or a substantial part of its business; or
- the dupts subjects, the entire in subjects, to extend that in the Salet's opinion the Buyer's capability to adequately allfull to obligations under the Contract has been placed in jeopardy. Without imming its other right to remarks, the Salet's regulations and the Contract with immediate effect by adequately allfull to obligations under the Contract has been placed in jeopardy. Without imming its other right to remarks, the Salet's regulations are under the Contract with immediate effect by giving written motion to be Buyer if the Buyer fails to pay any amount due under the Contract on the termination of the Contract had not affect any of the partiest rights and remedies that have accrued as at termination, including the right to claim damages in respect of any breach of this Contract that existed at or before the date of termination.

Force majeure

The Seler reserves the right to defer the date of delivery or to cancel the Contract or reduce the volume of the Goods cordend by the Buyer (without liability to the Buyer) if it is prevented from or delayed in the carrying on of its business due to circumstances beyond the reason able control of the Seler including, without limitation, such of Good, powermental actions, we or notional emergency, acts of ferrorism, protein or not relating to either party's workforty, or restraints or delays affecting carriers or inability or delay in controllaring supplies of adequate or suitable materials, provided that, if the event in question continues for a continuous period in access of 90 days, the Buyer shall be entitled to give notice in writing to the Seler to terminate the Contract.

Entire agreement
The Contract constitutes the entire agreement between the parties and supersedes and extinguishes all previous agreements, promises, assurances, warranties, representations and understandings between them, whether written or oral, relating to its subject matter.

- General
 Each right or remedy of the Seller under the Contract is without prejudice to any other right or remedy of the Seller whether under the Contract or not.
 If any provision or part-provision of the Contract is found by any court, tribunal or administrative body of competent jurisdiction to be wholly op rartly illegal, invalid, void, voidable, unenforceabile or unreasonable it shall to the extent of such illegality, invalidity, voidness, voidability, unenforceability or unreasonableness be deemed severable and the remaining provisions for the Contract and the remainder of such provision shall continue in full force and effect. In such circumstances, the parties shall negotiate in good faith to amend such provision or part-provision on that, as amended, it is legal, valid and enforceable and to the greatest extent possible, achieves the intended commercial result of the original provision or part-provision.
 Failure or dealy by the Seller in enforcing or partally enforcing any provision on the Contract hall not be construed as a waiver of any of its rights under the Contract, nor shall a prevent or restrict the further exercise of that or any other right or remedy.
 Any waiver by the Seller of any treach of, or any default under, any provision of the Contract the further shall not be deemed a waiver of any subsequent treach or default and shall in no way affect the other terms of the Contract to the Contract do not intend that any term of the Contract shall be enforceable by virtue of the

- terms of the Contract.

 15. The paries to the Contract do not intend that any term of the Contract shall be enforceable by virtue of the Contract shall be enforceable by virtue of the Contract Rights of Third Paries) Act 1999 by any person that is not a party to it.

 15.6 The formation, existence, construction, performance, validity and all aspects of the Contract shall be governed by English law and the parties abornt to the exclusive piricsCort or of the English courts in relation to the settlement of any Sopule or claim (including non-contractual dispotes or claims) arising out of or in correction with the Contract.

- Communications

 All communications between the parties about the Contract shall be in writing and delivered by hand or sent by fax or or -mail:

 (in case of communications to the Seller) to its registered office or such changed address as shall be notified to the Buyer by the Seller or (in the case of the communications to the Buyer) to the registered office of the addressee (if it is a company) or (in any other case) lo any addresse of the Buyer set out in any document which forms part of the Contract or such other address as shall be notified to the Seller by the Buyer.

 Communications shall be deemed to have been received:

 if sent by the paid first class post, two days (excluding Saturdays, Sundays and bank and public holidays) after posting (exclusive) of the day of delivery; or if sent by fax or e-mail on a working day prior to 4.00 pm, at the time of transmission and otherwise on the next working day.

 In relation to the services, the Customer agrees that Places may from time to time mentior or record calls made to Pitacs or by Pitacs to improve customer service, and or for training and marketing purposes.

Terms and conditions are available as a PDF file upon request. Alternatively, they can be downloaded from our website.



Pitacs distribution centre in Milton Keynes



Pitacs Cable is the cables division of Pitacs Limited

Bradbourne Point, Bradbourne Drive Tilbrook, Milton Keynes Buckinghamshire, MK7 8AT United Kingdom

T: +44 (0)1908 010345 F: +44 (0)1908 640017 E: elec-sales@pitacs.com W: www.pitacscable.com



CABLECAT-PC-MAY24